












South Plaza

Uplit bamboo planting surounds the space, with lighting integrated within handrails and under the undulating seat walls. Linear ingrades and moonlight complete the lighting composition.








Porch

Soft ingrade uplights light the porch frame. Linear ingrade uplights illuminate blocks of stone. Recessed lighting in the ceiling, provides an overall glow.







Canopies and Northeast Entry

Lights within handrails, and small LED downlights integrated within canopies. provide functional lighting with mininal lighting hardware.



12018.00

325 9th Avenue North







A-31



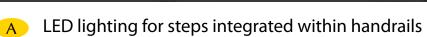













- LED linear lighting under undulating seatwall
- LED linear ingrade uplight alongside stone blocks
- LED small profile downlight at canopies
- LED uplight located within bamboo planting
- LED ingrade uplight with frosted lens to light Porch "frame"
- LED linear downlights located within Porch ceiling
- Metal halide pattern projectors mounted off building for dappled light on Plaza











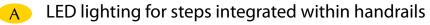


A-32

325 9th Avenue North

12018.00





- B LED linear lighting under undulating seatwall
- C LED linear ingrade uplight alongside stone blocks
- D LED small profile downlight at canopies
- E LED uplight located within bamboo planting
- F LED ingrade uplight with frosted lens to light Porch "frame"
- G LED linear downlights located within Porch ceiling
- H Metal halide pattern projectors mounted off building for dappled light on Plaza

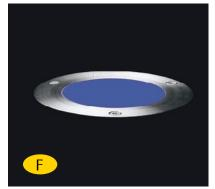


















325 9th Avenue North

12018.00

LIGHTING / SIGNAGE









Recessed soffit lighting to match soffit color

Wall mounted sconce

Step and path lighting

Landscape lighting

Signage infrastructure for both types of signage may be provided at commercial spaces and live work units



Blade signage



Back-lit wall mount signage



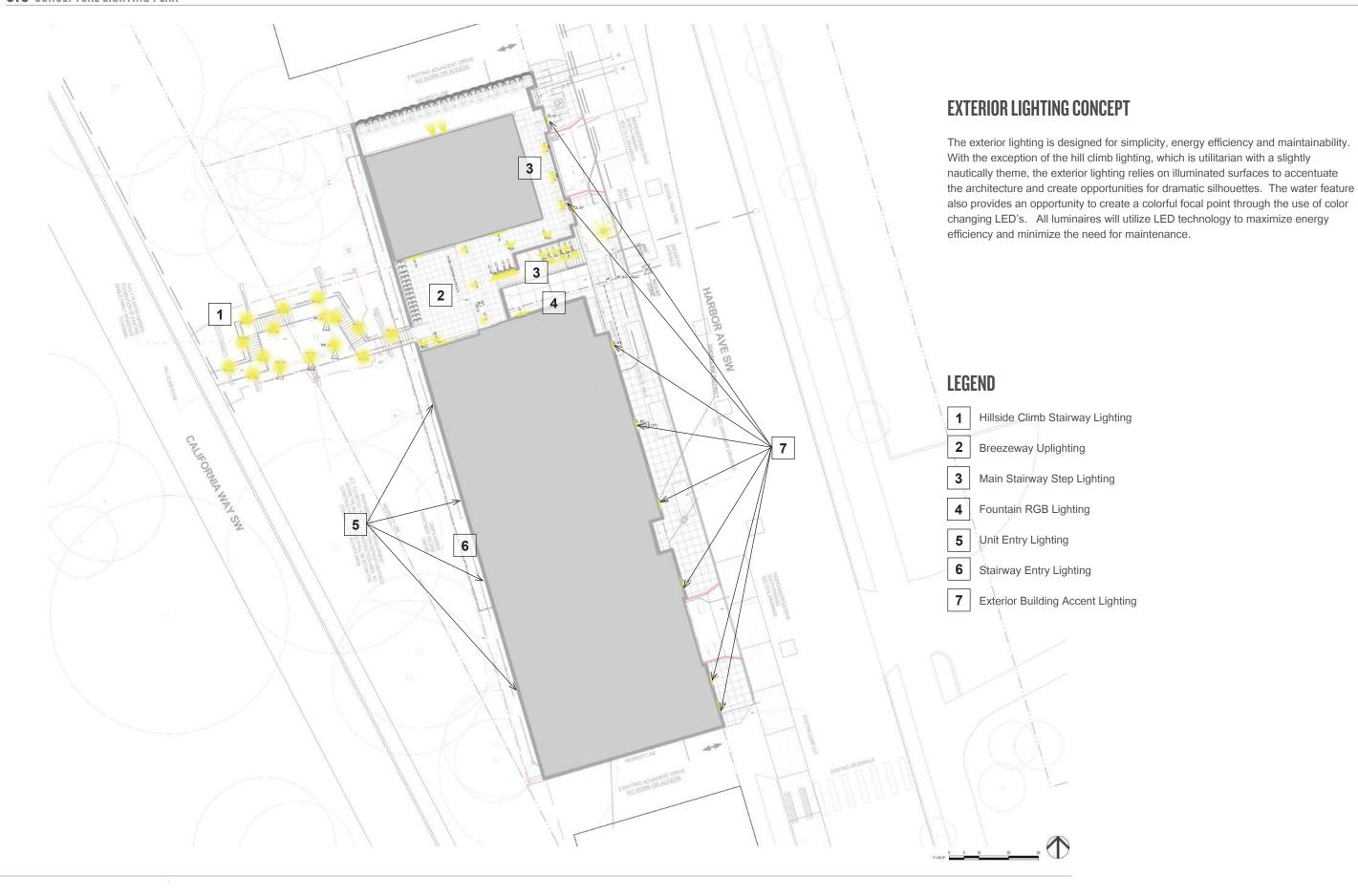




62 718 RAINIER AVENUE SOUTH

LIGHTING/SIGNAGE - PLAN





LIGHTING DESIGN CONCEPTS & FIXTURES









1 CONCEPT IMAGE: HILL CLIMB LIGHTING

CONCEPT RENDERING: PATHWAY LIGHTING ALONG HILL CLIMB

PROJECT RENDERING: LIT PATHWAY FROM CALIFORNIA STREET

PRIMARY FIXTURE













2 PROJECT RENDERING: UPLIGHTING, BREEZEWAY PRIMARY FIXTURE

3 CONCEPT IMAGES: MAIN STAIRWAY STEP LIGHTING AND PATIO LIGHTING

PRIMARY FIXTURE

4 FOUNTAIN RGB LIGHT



5 UNIT ENTRY FIXTURE



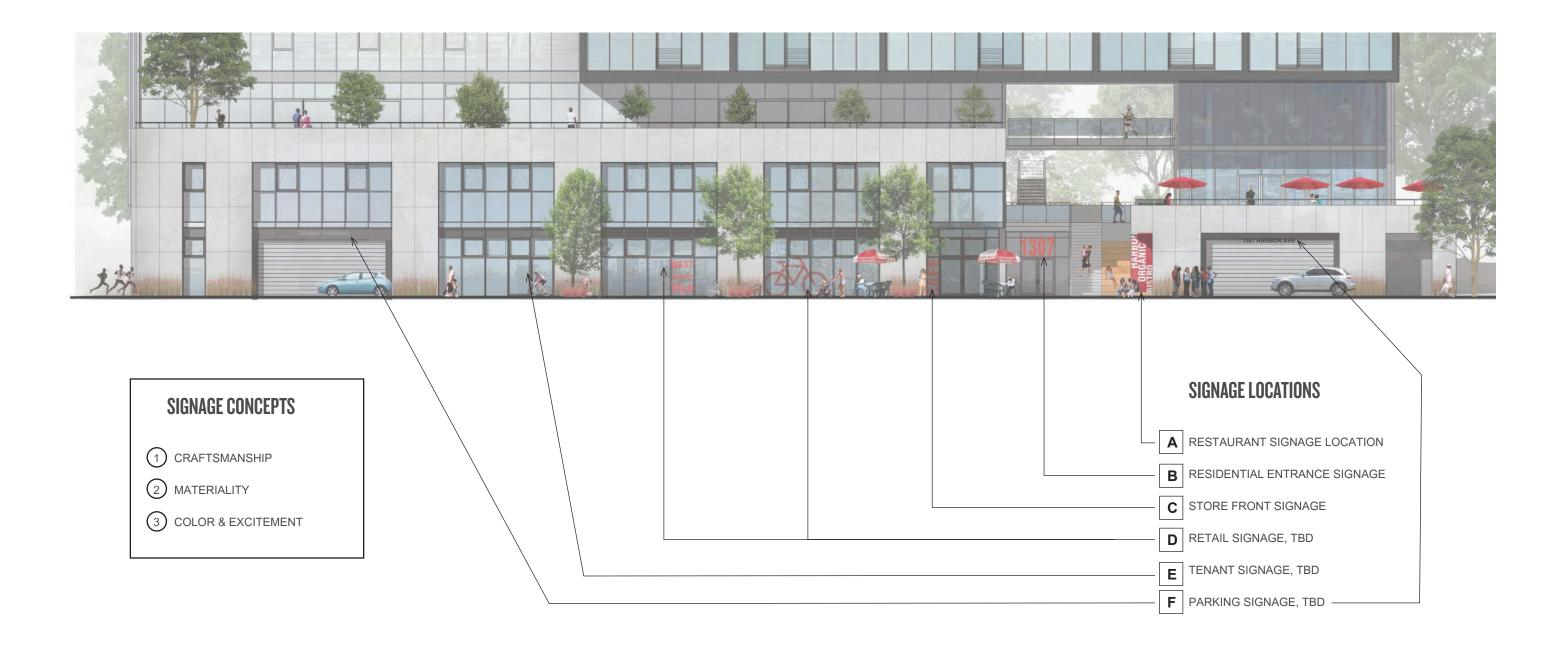
6 STAIRWAY ENTRY FIXTURE





7 CONCEPT IMAGE: EXTERIOR BUILDING ACCENT LIGHTING PROJECT RENDERING: UPLIGHTING ON HARBOR AVENUE FACADE PRIMARY FIXTURE





SIGNAGE DESIGN CONCEPTS

1 CRAFTSMANSHIP









MIXED MATERIALS CUT STEEL PLATE MILL CUT WOOD CUT STEEL PLATE

2 MATERIALITY









WEATHERED STEEL RAW METAL AND WOOD MILLED ALUMINUM STEEL, WOOD AND CONCRETE

3 EXCITEMENT & COLOR









INFILL COLOR GRAPHIC SURFACES AND COLOR LARGE LETTERING LIGHT AND COLOR

SIGNAGE CONCEPT









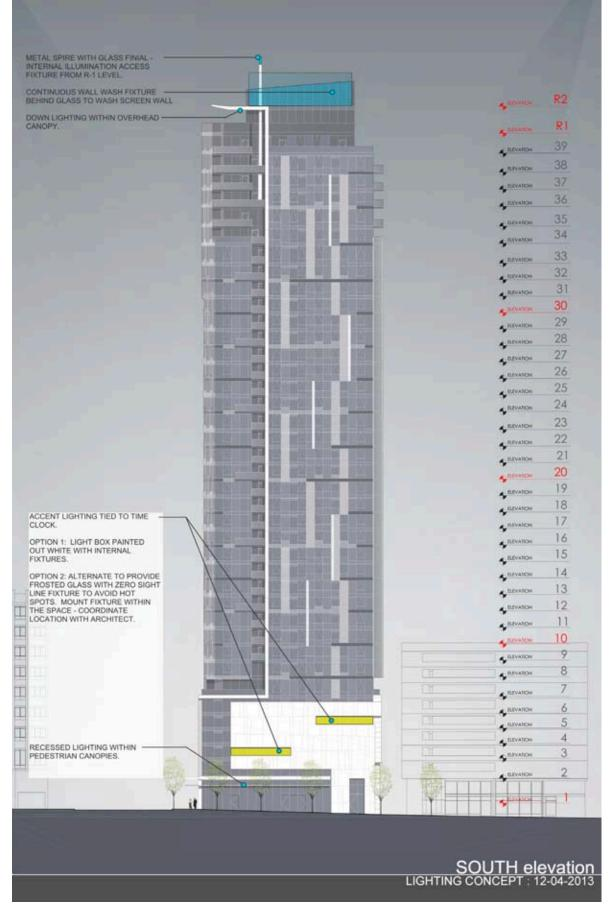







4516 Union Bay Place NE Design Review Meeting 2/22/2016 DPD #3019495 Encore Architects ICP Capital 35

LIGHTING









BUILDING SIGNAGE



WEST ELEVATION SIGNAGE



SOUTH ELEVATION SIGNAGE



