

SITE JOURNAL CONTENTS

- Completed Site Journal •
- Exhibit A: Site Inspection Photos •
- Exhibit B: Site Posting Photos ٠
- Exhibit C: Outreach Report
- Exhibit D: Clean Up & Storage Photos
- Exhibit E: Storage Detail

A. SITE INSPECTION

To be filled out by the Field Coordinator prior to any Full Encampment Clean Up and as part of any Obstruction or Hazard Removal. Site Journals and photos should be saved in the appropriate folder in the G:\FAC\Encampments\Encampment clean ups directory.

Site:	4th Ave & Yesler underpass	t Inspection:	2/27/	18			
Site Address:	4th Ave & Yesler underpass	Date of C	lean-Up:	3-5-1	8		
Inspection By:	Jeff Horan	SERIS #	277-08				
Referred By:	SERIS		Photos to	FAS?	🛛 Yes	🗆 No	

SITE OCCUPANCY DATA

Date of Inspection	Tents	Structures	Bed Rolls	Vehicles	TOTAL COUNT
2/27/18	7	0	2	0	9

SITE CHARACTERISICS

SITE CHARACTERISICS			HEALTH CONDITIONS	
Park	Yes	🛛 No	Disorganized	🛛 Yes 🗌 No
Sidewalk	🛛 Yes	🗆 No	Garbage/Bagged	🖾 Yes 🗌 No
Within 50ft of a water body or wetland	🗆 Yes	🛛 No	Garbage/Loose	🖾 Yes 🗌 No
Roadway	🗆 Yes	🛛 No	Garbage/Bulky Items	🖾 Yes 🗌 No
Within 50ft of a Guardrail	🗆 Yes	🛛 No	Garbage/Metal	🖾 Yes 🗌 No
Heavy Traffic	🛛 Yes	🗆 No	Human Waste	🗆 Yes 🛛 No
Near Industrial Zone	🗆 Yes	🛛 No	Rats/Mice	🗆 Yes 🛛 No
Forested Area	🗆 Yes	🛛 No	Hazardous Materials	🗆 Yes 🛛 No
Play Area	🗆 Yes	🛛 No	Falling Tree or Limbs	🗆 Yes 🛛 No
Rented Area	🗆 Yes	🛛 No	Chemical Waste	🗆 Yes 🛛 No
Slope	🗆 Yes	🛛 No	Fires	🗆 Yes 🛛 No
Slide Zone	🗆 Yes	🛛 No	Criminal Activity	🗆 Yes 🛛 No
Fire	🗆 Yes	🛛 No	Weapons	🗆 Yes 🛛 No
Other:	🗆 Yes	🛛 No	Open Alcohol	🗆 Yes 🛛 No
Other:	🗆 Yes	🛛 No	Sharps	🗆 Yes 🛛 No
Other:	🗆 Yes	🛛 No	Property Damage	🗆 Yes 🖾 No
TOTAL COUNT:	2		ΤΟΤΑ	L COUNT: 5

EXHIBIT A: SITE INSPECTION PHOTOS

During a site inspection, Field Coordinators should take photos of the following and store the photos in the appropriate G: Drive folder:

Cross Street Signs ٠

- Photos of Individual Tents ٠
- **Obstructions or Hazards** ٠

- General Photos of the Encampment
- **Debris Fields**

Vehicles/RVs /License Plates



SITE JOURNAL

Encampment Response Team

	N/	AVIGATION TE	AM ASSESSMENT	
Full Encampment Clean Up	Obstruction	n Removal	Hazard Removal	Cleared by scheduled contractors- FAS
	Tent on si	ide walk	□ Safety of Occupant	
	☐ Blocking int facility	tended use of	Safety of other near an around camp	d 🔲 Remand to SPU
PRE-JOB SITE ASSESSMEN	_	CTIONS ☐Yes ⊠No	Specifications/Notes	
Waste Hauling to Dump	\boxtimes	🛛 Yes 🗌 No		
Waste Hauling to Other Location	\ge	🛛 Yes 🛛 No		
SPU ASSESSMENT & INST	PUCTIONS	Date		Requirements:
		Date		
Litter removed -area more that	an 20 reet from			Field Coordinator accessed
active camp		+		
Illegal Dumping -Encampment	: Related Trash			

B. RESOURCE PLANNING

SITE CREW ASSESSMENT of FIELD CONDITIONS

JOB SITE INSTRUCTIONS				Specifications/Notes
Fall Protection Required	🗆 Yes	\boxtimes	No	
Waste Hauling to Dump	🛛 Yes		No	
Waste Hauling to Other Location	🛛 Yes		No	
Vegetation Pruning	🗆 Yes	\boxtimes	No	
Biohazard Waste	🛛 Yes		No	
EXTERNAL CONTRACTORS	Total		Descriptio	on
Number of Labor Crew Involved	5		Cascadia	
Number of Hazmat Crew Involved	1			
Number of Truck Drivers Approved	1			
Number of Full Time Days On-site Approved	1			
Number of Partial Days On-site Approved	0			
Total Hours Approved	8			
INTERNAL CLEAN UP TEAMS	Total		Descriptio	on
Number of Heavy Teams	0		-	
Number of Light Teams	1		Parks Dep	t/flagger support
Number of Full Time Days On-site Approved	1			
Number of Partial Days On-site Approved	0			
Total Hours Approved	8			
STAGING LOCATION				

C. PRE-CLEAN UP ACTIVITIES

 Date:
 3-5-18
 Time:
 0900
 Location:
 4th & Yesler



EXHIBIT B: SITE POSTING PHOTOS

Regular Encampment Clean-up: 72-hour Notice

- □ Obstruction or Hazard Clean-up: Notice of Immediate Removal
- Cross Street Signs
- General Photos of the Encampment
- Postings on Individual Tents Postings within the Vicinity
- Documentation of the Actual Obstruction or Hazard

Field Coordinators should take photos and collect photos from the Navigation Officers and store them photos in the appropriate G: Drive folder:

•



EXHIBIT C: OUTREACH REPORT

The Outreach Coordinator will provide a consolidated report for both pre-engagement and day-of activities of the outreach and Navigation team.

Date ₊₁	Day of Week	Type •	Location	Male Outreach _y			Total Number of People Contacte			Non-specific Gender who took Shelte	Total Taking Shelter 🖵
2/28/2018	Wednesday	Outreach	4th & Yesler Way	2	0	0	2	1	0	0	1
3/1/2018	Thursday	Outreach	4th & Yesler Way	2	1	0	3	1	0	0	1
3/2/2018	Friday	Outreach	4th & Yesler Way	2	1	0	3	0	0	0	0
3/5/2018	Monday	Clean	4th & Yesler Way	в	2	0	5	1	2	0	3
3/5/2018	Monday	Clean	4th & Yesler Way	0	1	0	1	0	1	0	1

D. DAY OF CLEAN-UP

For **regular encampment clean-ups**, all checklist items must be marked "Yes" at the start time of the event in order proceed with the clean-up. If for any reason the of the following questions are answered "No" – **the Field Coordinator must immediately halt the clean-up activities.** Hazard and Obstruction clean-ups are excluded from this.

FIELD COORDINATOR

J. Lohman/M. Teeters

CHECKLIST for ENCAMPMENT CLEAN UP

Notice posting is 72 hours in advance of cleanup (Date:)	3-1-18	🛛 Yes	🗆 No
Cleanup is occurring on date specified in notice		🛛 Yes	🗆 No
Outreach was provided before the cleanup (Date:)	3-2-18	🛛 Yes	🗆 No
Outreach team is present at cleanup site		🛛 Yes	🗆 No
Personnel are ready to identify and collect belongings		🛛 Yes	🗆 No
SPD or WSP officers are present to support cleanup		🛛 Yes	🗆 No
Crew is present and ready to support cleanup		🛛 Yes	🗆 No

EXHIBIT D: CLEAN-UP PHOTOS

Field Coordinators are responsible for ensuring that photos are taken to document the clean-up event and saved to the appropriate G: Drive folder. This includes pictures of site conditions, tents, storage, and before/after photos.

- Cross Street Signs
- General Photos of the Encampment
- Photos of Tent ID NumbersIndividual Tent Contents
- Photos of Storage Bin Contents
- After Photos

SITE OCCUPANCY DATA

Day of Clean-up	Tents	Structures	Bed Rolls	Vehicles	TOTAL COUNT
3-5-18	6	0	2	0	8

STORAGE SUMMARY Total should equal total in Occupancy Data



SITE JOURNAL

Encampment Response Team

TOTAL TENTS/STRUCTURES			
OWNER PRESENT	0	ABANDONED TENT	0
Accepted Storage	0	Content Storable	0
OWNER PRESENT	7	ABANDONED TENT	1
Removed Tent	/	Content Not Storable	I
OWNER PRESENT	0	ABANDONED TENT	0
Removed tent but stored contents	0	Storable	0
OWNER PRESENT	0	ABANDONED TENT	0
Asked FC to Discard Tent	0	Not Storable	0

STORAGE TOTALS


Number of Bins	Bikes	Large Luggage Items	Large Items
1	0	0	0

EXHIBIT E: STORAGE INFO

Field Coordinators are responsible for ensuring that we log information about each tent/structure that is at the clean-up site. This includes regular, obstruction and hazard clean-ups.

Exh A: Site Inspection Photos








Exh B: Site Posting Photos



















Exh D: Clean-up & Storage Photos
































EXHIBIT E: STORAGE INFO

Encampment Response Team

Site Name: 4th Ave & Yesler Way

Date of Clean Up: 3/5/2018

Field Coordinators are responsible for completing this form as part of the Site Journal. You should log the following –

- Tent owners who present and accept storage
- Tent owners who are present and indicate that they want their tent/belongings disposed of
- Abandoned tents or items found in debris that we are storing
- Abandoned tents that we are disposing of

Each tent/structure should occupy one line so we can document if storage was offered, accepted or to explain why we disposed or stored items. After this form is complete, you will use the totals from this form to fill out the Storage Summary and Totals information.

Tent Naming Convention: T#-Initials-MonthDay

Example: T1-JH-0428

Owner Name or Tent/Structure #	Owner Present?	Storage?	Not Storable? Check All That Apply	# of Bins	# of Bikes	# of	# of Large Items	Short Description
Found in Debris	☐ Yes ☑ No	Accepted Declined	Hazardous Material Human Waste Damaged	1 1	0	Luggage O	0	Bedding (blanket and a pillow) found in debris
	□ Yes □ No	 Accepted Declined N/A 	 Hazardous Material Human Waste Damaged 					
	□ Yes □ No	Accepted Declined N/A	 Hazardous Material Human Waste Damaged 					
	□ Yes □ No	Accepted Declined N/A	 Hazardous Material Human Waste Damaged 					
	□ Yes □ No	 Accepted Declined N/A 	 Hazardous Material Human Waste Damaged 					
	□ Yes □ No	Accepted Declined N/A	 Hazardous Material Human Waste Damaged 					



EXHIBIT E: STORAGE INFO

Encampment Response Team

Owner Name or							# of	
Tent/Structure #	Owner		Not Storable?		# of	# of	Large	
rent/structure #	Present?	Storage?	Check All That Apply	# of Bins	Bikes	Luggage	Items	Short Description
	□ Yes	Accepted Declined	Hazardous Material					
	🗆 No	□ Declined	Human Waste Democrad					
		□ N/A	Damaged					
	□ Yes	□ Accepted	Hazardous Material					
	🗆 No	Declined	Human Waste					
		□ N/A	Damaged					
	□ Yes	□ Accepted	Hazardous Material					
	🗆 No	Declined	🗆 Human Waste					
		🗆 N/A	Damaged					
	□ Yes	□ Accepted	Hazardous Material					
	□ No	□ Declined	Human Waste					
	-	□ N/A	Damaged					
			5					
	□ Yes	□ Accepted	Hazardous Material					
		□ Declined	Human Waste					
		□ N/A	□ Damaged					
			Dunidged					
	□ Yes	□ Accepted	Hazardous Material					
		Declined	Hazardous Material					
		□ Decimed □ N/A	Damaged					
	□ Yes	Accepted	Hazardous Material					
	🗆 No	□ Declined	Human Waste Democrad Demoin					
		□ N/A	Damaged Beyond Repair					
	□ Yes	□ Accepted	Hazardous Material					
	🗆 No	Declined	Human Waste					
		□ N/A	Damaged					
	□ Yes	□ Accepted	Hazardous Material					
	🗆 No	Declined	Human Waste					
		🗆 N/A	Damaged					
					1		1	



EXHIBIT E: STORAGE INFO

Encampment Response Team