

Encampment Response Team

JOURNAL CONTENTS

Exhibit E: Storage Detail

Exhibit A: Site Posting Photos Exhibit B: Clean Up & Storage Photos

A. SITE INSPECTION

To be filled out by the Field Coordinator prior to any Full Encampment Clean Up and as part of any Obstruction or Hazard Removal. Site Journals and photos should be saved in the appropriate folder in the <u>G:\FAC\Encampments\Encampment clean ups</u> directory.

		Date of	
CSR Listing:	N/A	Inspection:	3-14-20
Site Address:	Ballard Commons 5701 22 nd Ave NW	Date of Clean-Up:	3-14-20
CSR Number:	_N/A		
Field Coordinator		Photos to	
(Initial Inspector):	J Lohman	FAS?	🛛 Yes 🛛 No
Referred By: Responding Field	Parks Dept.		
Coordinator:	J Lohman		

Field Coordinators are responsible for ensuring that photos are taken to document the clean-up event and saved to the appropriate G: Drive folder. This includes pictures of site conditions, tents, storage, and before/after photos.

SITE OCCUPANCY DATA

Date of Event	Tents	Struc	tures	Bed Rolls	Vehicles	TOTAL	COUNT
3-14-20	9	:	2	4	0	1	5
SITE CHARACTER	ISICS			HEALTH CONDI	TIONS		
Park		🖾 Yes 🗌	□ No	Disorganized		🛛 Yes	🗆 No
Sidewalk		🖾 Yes 🗌	□ No	Garbage/Bagged		🛛 Yes	🗆 No
Within 50ft of a water b	oody or wetland	🗆 Yes 🛛	🛛 No	Garbage/Loose		🛛 Yes	🗆 No
Roadway		🗆 Yes 🛛	🛛 No	Garbage/Bulky Item	s	🛛 Yes	🗆 No
Within 50ft of a Guardr	ail	🗆 Yes 🛛	🛛 No	Garbage/Metal		🛛 Yes	🗆 No
Heavy Traffic		🗆 Yes 🛛	🛛 No	Human Waste		🗆 Yes	🛛 No
Near Industrial Zone		🗆 Yes 🛛	🛛 No	Rats/Mice		🗆 Yes	🖂 No
Forested Area		🗆 Yes 🛛	🛛 No	Hazardous Materials	6	🖂 Yes	🗆 No
Play Area		🖾 Yes 🗌	□ No	Falling Tree or Limbs	5	🗆 Yes	🛛 No
Rented Area		🗆 Yes 🛛	🛛 No	Chemical Waste		🗆 Yes	🛛 No
Slope		🗆 Yes 🛛	🛛 No	Fires		🗆 Yes	🛛 No
Slide Zone		🗆 Yes 🛛	🛛 No	Criminal Activity		🗆 Yes	🛛 No
Fire		🗆 Yes 🛛	🛛 No	Weapons		🗆 Yes	🛛 No
Other:		🗆 Yes 🛛	🛛 No	Open Alcohol		🛛 Yes	🗆 No
Other:		🗆 Yes 🛛	🛛 No	Sharps		🛛 Yes	🗆 No
Other:		🗆 Yes 🛛	🛛 No	Property Damage		🗆 Yes	🛛 No
	TOTAL COUNT:	3			TOTAL COUNT:	8	}



OBSTRUCTION/HAZARD

JOURNAL

Encampment Response Team

- ☑ Obstruction or Hazard Clean-up: Notice of Immediate Removal
- □ **Obstruction Clean-up:** 24 or more -hours of notice **Number of Hours' Notice Was Given**

Field Coordinators should take site photos. All collected photos including those from the Navigation Officers and store all photos in the appropriate G: Drive folder:



EXHIBIT A: SITE INSPECTION AND POSTING PHOTOS

During a site inspection, Field Coordinators should take photos of the following and store the photos in the appropriate G: Drive folder:

Documentation of the Actual
 Vehicles/RVs /License Plates
 Living in Vehicle
 Destruction or Hazard

OUTREACH REPORT

Outreach is not required for an obstruction or Hazard encampment removal. If provided attach documentation.

EXHIBIT C: CLEAN-UP PHOTOS

NAVIGATION TEAM ASSESSMENT

Obstruction Removal	🗆 Emphasis Zone	Hazard Removal
Blocking intended use of facility		Safety of camper
I Tent on side walk		□ Safety of others near and around camp
Tent on median adjacent to sidewalk		□ Safety of camper and others near and around
		camp

B. PRE-CLEAN UP ACTIVITIES

CHECKLIST for OBSTRUCTIONCLEAN UP

Notice posting in advance of cleanup (Date:) Cleanup is occurring on date specified in notice Personnel are ready to identify and collect belongings SPD or WSP officers are present to support cleanup Crew is present and ready to support cleanup

NOT REQUIRED but PROVIDED:

Outreach was provided before or day of the cleanup Emphasis Zone

						Yes	🛛 No
-					\boxtimes	Yes	🗆 No
					\boxtimes	Yes	🗆 No
					\boxtimes	Yes	🗆 No
					\boxtimes	Yes	🗆 No
		3-14-	-20				
	(Date:)			 _	\boxtimes	Yes	🗆 No
	(Date:)			 _		Yes	🛛 No

C. RESOURCE PLANNING



OBSTRUCTION/HAZARD

JOURNAL

Encampment Response Team

SITE CREW ASSESSMENT of FIELD CONDITIONS

JOB SITE INSTRUCTIONS			Specifications/Notes
Fall Protection Required	🗆 Yes	🖾 No	
Waste Hauling to Dump	🛛 Yes	🗆 No	
Waste Hauling to Other Location	🛛 Yes	🗆 No	
Vegetation Pruning	🗆 Yes	🖾 No	
Biohazard Waste	🛛 Yes	🗆 No	
Number of Internal City Labor Crew Involved	4	Parks w/	packer
Number of External Crew Involved	4	Black Mo	untain
Number of Hazmat Crew Involved	1		
Number of Truck Drivers Approved	1		
Number of Full Time Days On-site Approved	0		
Number of Partial Days On-site Approved	1		
Total Hours Approved	1		

SITE OCCUPANCY DATA (Include photos of Site that depicts the number of Tents, Bedrolls and Structures)

Day of Clean-up	Tents	Structures	Bed Rolls	Vehicles	TOTAL COUNT
3-14-20	9	2	4	0	15

STORAGE SUMMARY

Total should equal total in Occupancy Data

TOTAL TENTS/STRUCTURES/BEDROLL/VEHIC	CLES		
OWNER PRESENT	0	ABANDONED TENT or Struct	ure 0
Accepted Storage	0	Content Storable	0
OWNER PRESENT	15	ABANDONED TENT or Struct	
Removed Tent	15	Content Not Storable	0
OWNER PRESENT	0	ABANDONED BEDROLL	0
Removed tent but stored contents	0	Storable	0
ABANDONED TENT	0	ABANDONED BEDROLL	0
Not Storable	0	Not Storable	U
Impounded Vehicle(s)	0	Vehicle(s) -Left Premises	0


Storage Totals


Number of Bins	Bikes	Large Luggage Items	Large Items
0	0	0	0


EXHIBIT E: Storage Documentation

Exh D - Clean Up Photos














ORDER TO REMOVE ALL PERSONAL PROPERTY ORDEN DE RETIRAR TODOS LOS BIENES PERSONALES

	TIME/ HOKA	
3-14-20	Sabi	Ballard Commons
		a class statement in the second

Materials in this area an obstruction or the memoce-use one set of set of the set of the

O RECOVER OR ASK ABOUT STORAGE OF BELONGINGS CALL: PARA RECUPERAR SUS VERTONGINGS CALL: PARA RECUPERAR SUS VERTENENCIAS, LIAME AL:

The City will deliver stored belongings to you. Belongings are stored at: 4200 Airport Way Sou / , a cluded le entregará las pertenencias almacendas. Las pertenencias se almacenan en: 4200 Airpo

FOR OUTREACH AND HOUSING SUPPORT CALL:

a asistencia sobre contactos con as contactos con as 211 or 206-461-3222

















After Clean Photos











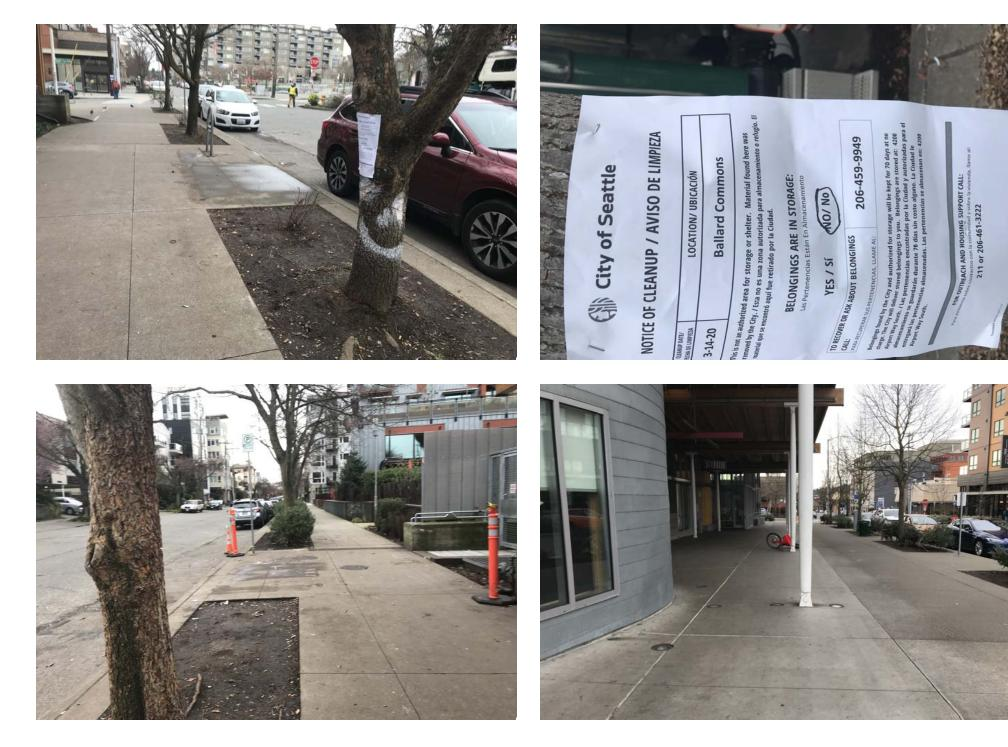




EXHIBIT E: STORAGE INFO

Encampment Response Team

Site Name: Ballard Commons

Date of Clean Up: 3-14-20

Field Coordinators are responsible for completing this form as part of the Site Journal. You should log the following –

- Tent owners who present and accept storage
- Tent owners who are present and indicate that they want their tent/belongings disposed of
- Abandoned tents or items found in debris that we are storing
- Abandoned tents that we are disposing of

Each tent/structure should occupy one line so we can document if storage was offered, accepted or to explain why we disposed or stored items. After this form is complete, you will use the totals from this form to fill out the Storage Summary and Totals information.

Tent Naming Convention: T#-Initials-MonthDay

Example: T1-JH-0428

Owner Name or Tent/Structure #	Owner Present?	Storage?	Not Storable? Check All That Apply	# of Bins	# of Bikes	# of Luggage	# of Large Items	Short Description
Nothing storable – campers took property	□ Yes □ No	 Accepted Declined N/A 	 Hazardous Material Human Waste Damaged 					
	□ Yes □ No	Accepted Declined N/A	 Hazardous Material Human Waste Damaged 					
	□ Yes □ No	 Accepted Declined N/A 	 Hazardous Material Human Waste Damaged 					
	□ Yes □ No	Accepted Declined N/A	 Hazardous Material Human Waste Damaged 					
	□ Yes □ No	□ Accepted □ Declined □ N/A	 Hazardous Material Human Waste Damaged 					