

OBSTRUCTION/HAZARD JOURNAL

Encampment Response Team

JOURNAL CONTENTS

Exhibit A: Site Posting Photos Exhibit B: Clean Up & Storage Photos Exhibit E: Storage Detail

A. SITE INSPECTION

TOTAL COUNT:

To be filled out by the Field Coordinator prior to any Full Encampment Clean Up and as part of any Obstruction or Hazard Removal. Site Journals and photos should be saved in the appropriate folder in the <u>G:\FAC\Encampments\Encampment clean ups</u> directory.

CSR Listing:			Date of Inspection:	3/2/20				
Site Address: Univer		sity Playgr	ound		Date of Clean-Up:	3/2/20	3/2/20	
CSR Number:	N/A							
Field Coordinato (Initial Inspector	r	n Gholstoi	n		Photos to FAS?	o ⊠ Y€	es 🗆 No	
Referred By:	Parks [ept.						
Responding Field Coordinator:	Willian	n Gholsto	n					
Field Coordinators are re This includes pictures of SITE OCCUPANCY Date of Event	site conditions, tents,	storage, ar		to document the clean-up e er photos. Bed Rolls	vent and saved to the a	appropriate G:		
3/2/20	3		1	0	0		4	
3/2/20	3			0	0		+	
SITE CHARACTER	ISICS			HEALTH CONDI	TIONS			
Park	15105	⊠ Yes	□ No	Disorganized		⊠ Yes	□ No	
Sidewalk		□ Yes	⊠ No	Garbage/Bagged		□ Yes	⊠ No	
Within 50ft of a water	body or wetland	☐ Yes	⊠ No	Garbage/Loose		⊠ Yes	□ No	
Roadway	·	☐ Yes	⊠ No	Garbage/Bulky Items		☐ Yes	⊠ No	
Within 50ft of a Guard	rail	☐ Yes	⊠ No	Garbage/Metal		☐ Yes	⊠ No	
Heavy Traffic		☐ Yes	⊠ No	Human Waste		⊠ Yes	□ No	
Near Industrial Zone		☐ Yes	⊠ No	Rats/Mice		☐ Yes	⊠ No	
Forested Area		⊠ Yes	□ No	Hazardous Materials		☐ Yes	⊠ No	
Play Area		⊠ Yes	□ No	Falling Tree or Limbs		☐ Yes	⊠ No	
Rented Area		☐ Yes	⊠ No	Chemical Waste		☐ Yes	⊠ No	
Slope		☐ Yes	⊠ No	Fires		☐ Yes	⊠ No	
Slide Zone		☐ Yes	⊠ No	Criminal Activity		☐ Yes	⊠ No	
Fire		\square Yes	⊠ No	Weapons		☐ Yes	⊠ No	
Other:		☐ Yes	⊠ No	Open Alcohol	Open Alcohol			
Other:		☐ Yes	⊠ No	Sharps			\square No	
Other:		☐ Yes	⊠ No	Property Damage			□ No	

TOTAL COUNT:



OBSTRUCTION/HAZARD JOURNAL

Encampment Response Team

○ Obstruction or Hazard Clean-up: Notice	e of Immediate Removal						
☐ Obstruction Clean-up : 24 or more -hou	urs of notice Number of Hours' Notice	ce Was Given					
eld Coordinators should take site photos. All collected photos including those from the Navigation Officers and store all photos in the appropriate : Drive folder:							
Documentation of the Actual Obstruction or Hazard		ore the photos in the appropriate G: Drive folder: Living in Vehicle					
OUTREACH REPORT Outreach is not required for an obstruction or Hazard	d encampment removal. If provided atta	ch documentation.					
EXHIBIT C: CLEAN-UP PHOTOS							
N	AVIGATION TEAM ASSESSME	NT					
	☐ Emphasis Zone	☐ Hazard Removal					
Blocking intended use of facility		☐ Safety of camper					
☐ Tent on side walk		☐ Safety of others near and around camp					
☐ Tent on median adjacent to sidewalk		☐ Safety of camper and others near and around camp					
B. PRE-CLEAN UP ACTIVITI CHECKLIST for OBSTRUCTIONCL Notice posting in advance of cleanup (Date Cleanup is occurring on date specified in not Personnel are ready to identify and collect SPD or WSP officers are present to support	EAN UP :) otice belongings cleanup						
Crew is present and ready to support clean NOT REQUIRED but PROVIDED:	up	⊠ Yes □ No					
Outreach was provided before or day of the Emphasis Zone	e cleanup (Date:) (Date:)	3/2/20					

C. RESOURCE PLANNING



OBSTRUCTION/HAZARD JOURNAL

Encampment Response Team

SITE CREW ASSESSMENT of FIELD CONDITIONS

JOB SITE INSTRUCTIONS			Specifications/Notes
Fall Protection Required	☐ Yes	⊠ No	
Waste Hauling to Dump		□ No	
Waste Hauling to Other Location		□ No	
Vegetation Pruning	\square Yes	⊠ No	
Biohazard Waste		□ No	
Number of Internal City Labor Crew Involved	4	Parks	
Number of External Crew Involved	2	Cascad	ia
Number of Hazmat Crew Involved	1	Cascad	ia
Number of Truck Drivers Approved	1	Parks	
Number of Full Time Days On-site Approved	0		
Number of Partial Days On-site Approved	0		
Total Hours Approved	2		

SITE OCCUPANCY DATA (Include photos of Site that depicts the number of Tents, Bedrolls and Structures)

Day	of Clean-up	Tents	Structures	Bed Rolls	Vehicles	TOTAL COUNT
3	3/2/20	3	1	0	0	4

STORAGE SUMMARY

Total should equal total in Occupancy Data

TOTAL TENTS/STRUCTURES/BEDROLL/VEHICLES						
OWNER PRESENT Accepted Storage	0	ABANDONED TENT or Structure Content Storable	0			
OWNER PRESENT Removed Tent		ABANDONED TENT or Structure Content Not Storable	1			
OWNER PRESENT Removed tent but stored contents	0	ABANDONED BEDROLL Storable	0			
ABANDONED TENT Not Storable	1	ABANDONED BEDROLL Not Storable	0			
Impounded Vehicle(s)	0	Vehicle(s) -Left Premises	0			

Storage Totals

Number of Bins	Bikes	Large Luggage Items	Large Items
0	0	0	0

EXHIBIT E: Storage Documentation

Exh D - Clean Up Photos

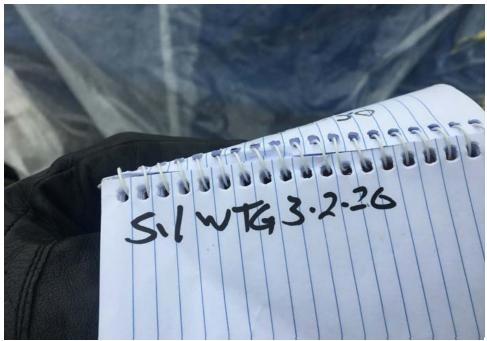








































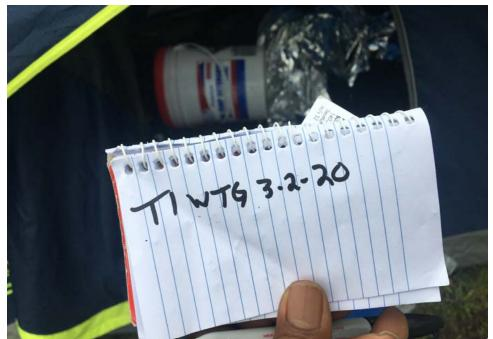
Materials in this area are an obstruction of the intended use of this property, a hazardous location or present a hazard. This is not an authorized area for storing shelter. Any materials left here will be removed by the City on or after the dat time posted above, and belongings found by the City and authorized for storage be kept for 70 days at no charge. / Los materiales en esta zona son un obstáculo puso previsto de esta propiedad, están en un lugar peligroso o representan un peligruo es una zona autorizada para almacenamiento o refugio. A partir de la fecha y ho publicadas anteriormente, cualquier material que se deje aquí será retirado por la Cy has pertenencias encontradas por la ciudad y autorizadas para el almacenamiento guardarán durante 70 días sin costo alguno.

206-459-004



























After Clean Photos

























EXHIBIT E: STORAGE INFO

Encampment Response Team

Site Name:	University Playground	Date of Clean Up:	3/2/20

Field Coordinators are responsible for completing this form as part of the Site Journal. You should log the following –

- Tent owners who present and accept storage
- Tent owners who are present and indicate that they want their tent/belongings disposed of
- Abandoned tents or items found in debris that we are storing
- Abandoned tents that we are disposing of

Each tent/structure should occupy one line so we can document if storage was offered, accepted or to explain why we disposed or stored items. After this form is complete, you will use the totals from this form to fill out the Storage Summary and Totals information.

Tent Naming Convention: T#-Initials-MonthDay **Example:** T1-JH-0428

Owner Name or Tent/Structure #	Owner Present?	Storage?	Not Storable? Check All That Apply	# of Bins	# of Bikes	# of Luggage	# of Large Items	Short Description
Structure # 1	☐ Yes ⊠ No	☐ Accepted ☐ Declined ☑ N/A	☐ Hazardous Material ☐ Human Waste ☐ Damaged		2			1 Blue bike and 1 Silver bike
	☐ Yes ☐ No	☐ Accepted ☐ Declined ☑ N/A	☐ Hazardous Material ☐ Human Waste ☐ Damaged					
	☐ Yes ☐ No	☐ Accepted ☐ Declined ☐ N/A	☐ Hazardous Material ☐ Human Waste ☐ Damaged					
	☐ Yes ☐ No	☐ Accepted ☐ Declined ☐ N/A	☐ Hazardous Material ☐ Human Waste ☐ Damaged					
	☐ Yes ☐ No	☐ Accepted ☐ Declined ☐ N/A	☐ Hazardous Material ☐ Human Waste ☐ Damaged					