

Encampment Response Team

SITE JOURNAL CONTENTS

Completed Site Journal

Exhibit A: Site Inspection Photos

• Exhibit B: Site Posting Photos

Exhibit C: Outreach Report

Exhibit D: Clean Up & Storage Photos

• Exhibit E: Storage Detail

A. SITE INSPECTION

To be filled out by the Field Coordinator prior to any Full Encampment Clean Up and as part of any Obstruction or Hazard Removal. Site Journals and photos should be saved in the appropriate folder in the G:\FAC\Encampments\Encampment clean ups directory.

CRS Listing:	1 st Ave NE & NE Northgate Way			Date of First	Inspection:	7/15/19
	I-5 NB to 1st Ave NE fro	Vay off-ramp to NE				
Site Address:	115 th St		Date of Cl	ean-Up:	7/22/19	
Inspection By:	Jeff Horan		CRS #:	19-001176	09	
Referred By:	Sound Transit, Comm	unity, CSR			Photos to	FAS? ⊠ Yes □ No
SITE OCCUPAN	NCY DATA (add add	itional lines as ne	eded)			
Date of Inspection	on Tents	Structures	Bed Rolls		Vehicles	TOTAL COUNT
7/15/19	10	2	0		0	12
	-	•	•			
SITE CHARAC	TERISICS		HEALTH COI	NDITIONS		
Park		\square Yes \boxtimes No	Disorganized			oxtimes Yes $oxtimes$ No
Sidewalk		\square Yes \boxtimes No	Garbage/Bagge	d		oxtimes Yes $oxtimes$ No
Within 50ft of a w	ater body or wetland	\square Yes \boxtimes No	Garbage/Loose			oxtimes Yes $oxtimes$ No
Impeding Roadwa	ау	\square Yes \boxtimes No	Garbage/Bulky I	tems		oxtimes Yes $oxtimes$ No
Within 50ft of a G	Guardrail	oxtimes Yes $oxtimes$ No	Garbage/Metal			oxtimes Yes $oxtimes$ No
Heavy Traffic		oxtimes Yes $oxtimes$ No	Human Waste			oxtimes Yes $oxtimes$ No
	ne-blocking vehicle site	\square Yes \boxtimes No	Rats/Mice			\square Yes \boxtimes No
lines			Hannada va Marka	tl.		
Forested Area		⊠ Yes □ No	Hazardous Mate			⊠ Yes □ No
Play Area		☐ Yes ⊠ No	Falling Tree or L			☐ Yes ☒ No ☐ No
Rented Area	270	☐ Yes ⊠ No	Chemical Waste			⊠ Yes □ No
Slope more than 2	27°	☐ Yes ⊠ No	Fires	/CDD		☐ Yes ☒ No
Slide Zone		☐ Yes ⊠ No	Criminal Activity	/ (SPD respon	se needed)	☐ Yes ⊠ No
Fire Damage		☐ Yes ⊠ No	Weapons			☐ Yes ☒ No ☐ Na
Fire Under low Ba		☐ Yes ⊠ No	Open Alcohol			⊠ Yes □ No
Other: Sound Tran	nsit work zone	⊠ Yes □ No	Sharps	_		⊠ Yes □ No
Other:		☐ Yes ⊠ No	Property Damag	ge		⊠ Yes □ No
	TOTAL COUNT:	4		TO	OTAL COUN	T: 11

EXHIBIT A: SITE INSPECTION PHOTOS

During a site inspection, Field Coordinators should take photos of the following and store the photos in the appropriate G: Drive folder:

Cross Street Signs

- Photos of Individual Tents
- Vehicle/RVs/License Plates

- General Photos of the Encampment
- Debris Fields



Encampment Response Team

	NAVIG	ATION TE	AM ASSESSMENT	
☑ Full Encampment Clean Up ☐ Litte	r Pick		☐ Remanded to SPU	\square Reported back to CRS
PRE-JOB SITE ASSESSMENT & INS	STRUCTIO	N S	Specifications/Notes	
Uneven Terrain (Fall Protection Required)	☐ Yes	⊠ No	Specifications/Notes	
Medical Waste	⊠ Yes	□ No		
Chemical Waste	⊠ Yes	□ No		
Chemical Waste	<u>ا</u> ا	□ 110		
SPU ASSESSMENT & INSTRUCTIO	NS Dat	e		Requirements:
☐ Litter removed -area more than 20 feet f	rom			☐ Field Coordinator accessed
active camp				
☐ Illegal Dumping -Encampment Related To	rash			
B. RESOURCE PLANNING	•			
3. RESOURCE PLANNING	J			
CITE CDEW ACCECCMENT of FIFE D CONDITI	ONC			
SITE CREW ASSESSMENT of FIELD CONDITI	ONS			
JOB SITE INSTRUCTIONS			Specifications/Notes	
Fall Protection Required	☐ Yes	⊠ No	•	
Waste Hauling to Dump		□ No		
Waste Hauling to Other Location		□ No		
Vegetation Pruning		\square No		
Biohazard Waste	⊠ Yes	□ No		
EXTERNAL CONTRACTORS	Total	Descrip	tion	
Number of Labor Crew Involved	4	Cascadi	a	
Number of Hazmat Crew Involved	1			
Number of Truck Drivers Approved	1			
Number of Full Time Days On-site Approved	1			
Number of Partial Days On-site Approved	0	_		
Total Hours Approved	8	<u> </u>		
INTERNAL CLEAN UP TEAMS	Total	Descrip	tion	
Number of Heavy Teams	1	WSDOT		
Number of Light Teams	0			
Number of Full Time Days On-site Approved	1			
Number of Partial Days On-site Approved	0	<u></u>		
Total Hours Approved	8	<u> </u>		
• •				
STAGING LOCATION				
Date: 7/22/19 Time: 0900	Loca	tion: I-5 NI	B on-ramp at Northgate W	ay



Encampment Response Team

C. PRE-CLEAN UP ACTIVITIES

EXHIBIT B: SITE POSTING PHOTOS

Cross Street Signs

Close up to read post signage

After Photos

General Photos of the Encampment

At a distance to view entire camp

Field Coordinators should take photos and collect photos from the Navigation Officers and store them photos in the appropriate G: Drive folder:

EXHIBIT C: OUTREACH REPORT

The Outreach Coordinator will provide a consolidated report for both pre-engagement and day-of activities of the outreach and Navigation team.

Date 🔻	Type	Location	Male Outreach	Female Outreach	Non-specific Gender	Total Number of People Contacted ▼
7/15/2019	Outreach	Northgate & I-5	8	4	0	12
7/16/2019	Outreach	Northgate & I-5	4	3	0	7
7/17/2019	Outreach	Northgate & I-5	9	3	0	12
7/19/2019	Outreach	Northgate & I-5	3	2	0	5

D. DAY OF CLEAN-UP

For **regular encampment clean-ups**, all checklist items must be marked "Yes" at the start time of the event in order proceed with the clean-up. If for any reason the of the following questions are answered "No" – **the Field Coordinator must immediately halt the clean-up activities.** Hazard and Obstruction clean-ups are excluded from this.

FIELD COORDINATOR	Jeff Horan		
CHECKLIST for ENCAMPM	IENT CLEAN UP		
Notice posting is 72 hours in adva	nce of cleanup (Date:)	7/16/19	☐ No
Cleanup is occurring on date spec	ified in notice		\square No
Outreach was provided before the	e cleanup (Date:)	7/19/19	\square No
Outreach team is present at clean	up site		\square No
Personnel are ready to identify an	d collect belongings		\square No
SPD or WSP officers are present to	support cleanup		\square No
Crew is present and ready to supp	oort cleanup		□ No

EXHIBIT D: CLEAN-UP PHOTOS

Field Coordinators are responsible for ensuring that photos are taken to document the clean-up event and saved to the appropriate G: Drive folder. This includes pictures of site conditions, tents, storage, and before/after photos.

Photo of Storage Post

- Photos of Not Storable content
- Photos of Storable tents

- General Photos of the Encampment
- Tent/Structure Contents
- After Photos

SITE OCCUPANCY DATA

Day of Clean-up	Tents	Structures	Bed Rolls	Vehicles	TOTAL COUNT
7/22/19	10	2	0	0	12



Encampment Response Team

STORAGE SUMMARY

Total should equal total in Occupancy Data

TOTAL TENTS/STRUCTURES					
OWNER PRESENT	E		ABANDONED TENT/STRUCTURE	1	
Removed Property and Tent	3		Content Storable	1	
OWNER PRESENT			ABANDONED TENT		
Took property and asked FC to discard	3		Content Not Storable	0	
the rest			Content Not Storable		
OWNER PRESENT	0		ABANDONED TENT	1	
Discarded Tent / Stored property			Storable	1	
ABANDONED BEDROLL	0		ABANDONED TENT	2	
Storable			Not Storable	2	
ABANDONED BEDROLL	0		IMPOUNDED VEHICLE	0	
Not Storable			IMPOUNDED VEHICLE		

STORAGE TOTALS

Number of Bins	Bikes	Large Luggage Items	Large Items
9	0	0	0

EXHIBIT E: STORAGE INFO

Field Coordinators are responsible for ensuring that we log information about each tent/structure that is at the clean-up site.

Exh A - Inspection Photos




























































































Exh B - Posting Photos













































211 or 206-461-3222

























Exh D - Clean Up Photos






















































































































































After Clean Photos













































EXHIBIT E: STORAGE INFO

Encampment Response Team

Site Name:	I-5 NB to 1st Ave NE from I-5 NB Northgate Way off-ramp to NE 115th St	Date of Clean Up:	7/22/19
		-	-

Field Coordinators are responsible for completing this form as part of the Site Journal. You should log the following –

- Tent owners who present and accept storage
- · Tent owners who are present and indicate that they want their tent/belongings disposed of
- Abandoned tents or items found in debris that we are storing
- Abandoned tents that we are disposing of

Each tent/structure should occupy one line so we can document if storage was offered, accepted or to explain why we disposed or stored items. After this form is complete, you will use the totals from this form to fill out the Storage Summary and Totals information.

Tent Naming Convention: T#-Initials-MonthDay Example: T1-JH-0428

Owner Name or Tent/Structure #	Owner Present?	Storage?	Not Storable? Check All That Apply	# of Bins	# of Bikes	# of Luggage	# of Large Items	Short Description
T1-JH-0722	☐ Yes ☑ No	☐ Accepted ☐ Declined ☑ N/A	☒ Hazardous Material☒ Human Waste☒ Damaged	4	0	0	0	Tent was not stored due to being ripped and having blood on it. FC was able to safely enter and stored, red suitcase, brown wallet, black motorcycle helmet, black backpack, red pair of NIKES, yellow pair of NIKES, several journals, \$1 bill, red DELL laptop, black HP laptop, keyboard, 9 sunglass cases, 2 black bags, misc. paperwork, 2 purses, 3 bottles of medication), pink case w/ misc. electronics, brown boots, black sandals, passport (help of the provided by the provided
T2-JH-0722	⊠ Yes □ No	☐ Accepted ☑ Declined ☐ N/A	☐ Hazardous Material ☐ Human Waste ☐ Damaged	0	0	0	0	Owner took what he wanted and asked this FC to throw away his tent.
T3-JH-0722 (2 tents)	⊠ Yes □ No	□ Accepted □ Declined □ N/A	☐ Hazardous Material ☐ Human Waste ☐ Damaged	3	0	0	0	Owner) self-stored 3 bags. SB asked this FC to throw away his 2 structures.
T4-JH-0722	⊠ Yes □ No	☐ Accepted ☑ Declined ☐ N/A	☐ Hazardous Material ☐ Human Waste ☐ Damaged	0	0	0	0	Owner) was warned several times by SPD that she had to be off site due to equipment coming on site. KK eventually was escorted off site. This FC stored her tent and asked her while I was walking off site if she wanted it to be stored or if she wanted to take it with her. KK decided to take it with her.



EXHIBIT E: STORAGE INFO

Encampment Response Team

Owner Name or Tent/Structure #	Owner Present?	Storage?	Not Storable? Check All That Apply	# of Bins	# of Bikes	# of Luggage	# of Large Items	Short Description
T5-JH-0722	☐ Yes ⊠ No	☐ Accepted ☐ Declined ☑ N/A	☑ Hazardous Material☐ Human Waste☑ Damaged	0	0	0	0	Tent not stored due to being ripped. Inside was full of dirty clothes, food waste, garbage, needles (unsafe to enter). Nothing stored
T6-JH-0722	☐ Yes ⊠ No	☐ Accepted ☐ Declined ☑ N/A	☒ Hazardous Material☐ Human Waste☒ Damaged	0	0	0	0	Tent not stored due to being ripped. Inside was full of dirty clothes, garbage, needles (unsafe to enter). Nothing stored
	⊠ Yes □ No	□ Accepted □ Declined □ N/A	☐ Hazardous Material☐ Human Waste☐ Damaged	2	0	0	0	Owner) was leaving the site while this FC was going through another tent. SW was unwilling to wait and left his belongings to the side he wanted stored. This FC let him know that I would only be able to store items that are storable, SW said that he understood. Stored red tent, white metal shelving, black hard suitcase, 4 books, 2 bookends, white power strip & row paddle (folded up).
	☐ Yes ☐ No	☐ Accepted ☐ Declined ☐ N/A	☐ Hazardous Material ☐ Human Waste ☐ Damaged					
	☐ Yes ☐ No	☐ Accepted ☐ Declined ☐ N/A	☐ Hazardous Material ☐ Human Waste ☐ Damaged					
	☐ Yes ☐ No	☐ Accepted ☐ Declined ☐ N/A	☐ Hazardous Material ☐ Human Waste ☐ Damaged					