

**Encampment Response Team** 

#### SITE JOURNAL CONTENTS

Completed Site Journal

• Exhibit A: Site Inspection Photos

Exhibit B: Site Posting Photos

• Exhibit C: Outreach Report

• Exhibit D: Clean Up & Storage Photos

• Exhibit E: Storage Detail

#### A. SITE INSPECTION

To be filled out by the Field Coordinator prior to any Full Encampment Clean Up and as part of any Obstruction or Hazard Removal. Site Journals and photos should be saved in the appropriate folder in the <u>G:\FAC\Encampments\Encampment clean ups</u> directory.

		5 <sup>th</sup> St and from Rooseve	•	•		
Site:	NB and under the Lak	e City Way on/off ram	0	Date of First Inspection:	6/21/19	
CSR Address:	7008 6 <sup>th</sup> Ave NE		Date of Clean-Up:	6/27-28/19		
Inspection By:	Sili Kalepo			CSR# 19-00065	876	
Referred By:	WSDOT, Community,	CSR		Photos to	FAS? ⊠ Yes □ No	
SITE OCCUPAN	ICY DATA					
Date of Inspection	on Tents	Structures	Bed Rolls	Vehicles	TOTAL COUNT	
6/21/19	8	1	0	0	9	
SITE CHARAC	TERISICS		HEALTH CON	IDITIONS		
Park		⊠ Yes □ No	Disorganized		⊠ Yes □ No	
Sidewalk		☐ Yes ⊠ No	Garbage/Bagged	I	⊠ Yes □ No	
Within 50ft of a w	ater body or wetland	☐ Yes ⊠ No	Garbage/Loose		⊠ Yes □ No	
Roadway		☐ Yes ⊠ No	Garbage/Bulky It	tems	⊠ Yes □ No	
Within 50ft of a G	uardrail	oxtimes Yes $oxtimes$ No	Garbage/Metal		⊠ Yes □ No	
Heavy Traffic		oxtimes Yes $oxtimes$ No	Human Waste		oxtimes Yes $oxtimes$ No	
Near Industrial Zo	ne	$\square$ Yes $\boxtimes$ No	Rats/Mice		☐ Yes ⊠ No	
Forested Area		$\square$ Yes $\boxtimes$ No	Hazardous Mate	rials		
Play Area		☐ Yes ⊠ No	Falling Tree or Li	mbs	☐ Yes ⊠ No	
Rented Area		☐ Yes ⊠ No	Chemical Waste			
Slope		oxtimes Yes $oxtimes$ No	Fires			
Slide Zone		oxtimes Yes $oxtimes$ No	Criminal Activity		☐ Yes ⊠ No	
Fire		oxtimes Yes $oxtimes$ No	Weapons		☐ Yes ⊠ No	
Other:		☐ Yes ⊠ No	Open Alcohol		⊠ Yes □ No	
Other:		☐ Yes ⊠ No	Sharps		⊠ Yes □ No	
Other:		☐ Yes ⊠ No	Property Damag	e	☐ Yes ⊠ No	
	TOTAL COUNT:	6		TOTAL COU	NT: 11	

#### **EXHIBIT A: SITE INSPECTION PHOTOS**

During a site inspection, Field Coordinators should take photos of the following and store the photos in the appropriate G: Drive folder:

- Cross Street Signs
- General Photos of the Encampment
- Photos of Individual Tents
- Obstructions or Hazards

Debris Fields

Vehicles/RVs /License Plates



**Encampment Response Team** 

	N	AVIGA	TION TE	AM ASSESSMENT	
☑ Full Encampment Clean Up	☐ Obstructio		_	☐ Hazard Removal	☐ Cleared by scheduled
,					contractors- FAS
☐ Tent on side w				☐ Safety of Occupant	
	☐ Blocking in	tended u	se of	☐ Safety of other near an	d Remand to SPU
	facility			around camp	
PRE-JOB SITE ASSESSMEN	T & INSTRU	CTION	S	Specifications/Notes	
Uneven Terrain (Fall Protection Red	quired)	☑ Yes	□ No		
Waste Hauling to Dump		☑ Yes	□ No		
Waste Hauling to Other Location		☑ Yes	□ No		
l		T _			
SPU ASSESSMENT & INSTI		Date			Requirements:
Litter removed -area more than	1 20 feet from				☐ Field Coordinator accessed
active camp  Illegal Dumping -Encampment	Polated Track				
inlegal Dumping -Encampment	Kelateu ITasii				
B. RESOURCE PLAN	NING				
SITE CREW ASSESSMENT of FIELD	CONDITIONS				
JOB SITE INSTRUCTIONS				Specifications/Notes	
		Yes [	□ No	Specifications/Notes	
Fall Protection Required		_	⊒ No ⊒ No		
Waste Hauling to Dump			⊒ No ⊒ No		
Waste Hauling to Other Location			⊒ No ⊒ No		
Vegetation Pruning			⊒ No ⊒ No	-	
Biohazard Waste		res L	J NO		
EXTERNAL CONTRACTORS	Tot	tal	Descrip	tion	
Number of Labor Crew Involved		6	Cascadi		
Number of Hazmat Crew Involved		2			
Number of Truck Drivers Approved		2			
Number of Full Time Days On-site Ap	proved	1	-		
Number of Partial Days On-site Appro		0			
Total Hours Approved		8			
Total Hours Approved			-		
INTERNAL CLEAN UP TEAM	S Tot	tal	Descrip	tion	
Number of Heavy Teams		3	WSDOT	Excavator & Bobcat;	
Number of Light Teams		2	Parks	·	
Number of Full Time Days On-site Ap	proved	1			
Number of Partial Days On-site Appro		0			
Total Hours Approved		8			
. 5.41 . 104.5 / 19910104					
STAGING LOCATION					
Date: 6/27-28/19 Time:	0900	Locatio	n: Lake	City on ramp and NE Banner	PI & 9 <sup>th</sup> Ave NE



**Encampment Response Team** 

#### C. PRE-CLEAN UP ACTIVITIES

**EXHIBIT B: SITE POSTING PHOTOS** 

☐ **Regular Encampment Clean-up:** 72-hour Notice

 $\hfill \Box$  Obstruction or Hazard Clean-up: Notice of Immediate Removal

Cross Street Signs

Postings on Individual Tents

• General Photos of the Encampment

Postings within the Vicinity

 Documentation of the Actual Obstruction or Hazard

Field Coordinators should take photos and collect photos from the Navigation Officers and store them photos in the appropriate G: Drive folder:

#### EXHIBIT C: OUTREACH REPORT

The Outreach Coordinator will provide a consolidated report for both pre-engagement and day-of activities of the outreach and Navigation team.

Date	Type	Location ↓1	Male Outreach	Female Outreach	Non-specific Gender	Total Number of People Contacted
6/25/2019	Outreach	I-5 72nd - 85th	3	2	0	5

### D. DAY OF CLEAN-UP

For **regular encampment clean-ups**, all checklist items must be marked "Yes" at the start time of the event in order proceed with the clean-up. If for any reason the of the following questions are answered "No" – **the Field Coordinator must immediately halt the clean-up activities.** Hazard and Obstruction clean-ups are excluded from this.

FIELD COORDINATOR	Sili Kalepo			
CHECKLIST for ENCAMPM	IENT CLEAN UP			
Notice posting is 72 hours in advan	nce of cleanup (Date:)	6/22/19		$\square$ No
Cleanup is occurring on date speci	fied in notice			$\square$ No
Outreach was provided before the	cleanup (Date:)	6/25/19		$\square$ No
Outreach team is present at clean	up site			□ No
Personnel are ready to identify an	d collect belongings			$\square$ No
SPD or WSP officers are present to	support cleanup			$\square$ No
Crew is present and ready to supp	ort cleanup		⊠ Yes	☐ No

#### EXHIBIT D: CLEAN-UP PHOTOS

Field Coordinators are responsible for ensuring that photos are taken to document the clean-up event and saved to the appropriate G: Drive folder. This includes pictures of site conditions, tents, storage, and before/after photos.

Cross Street Signs

- Photos of Tent ID Numbers
- Photos of Storage Bin Contents

- General Photos of the Encampment
- Individual Tent Contents
- After Photos

#### SITE OCCUPANCY DATA

Day of Clean-up	Tents	Structures	Bed Rolls	Vehicles	<b>TOTAL COUNT</b>
6/27/19	4	1	0	0	5



**Encampment Response Team** 

#### STORAGE SUMMARY

Total should equal total in Occupancy Data

TOTAL TENTS/STRUCTURES/BEDROLL/VEHICLES							
OWNER PRESENT	0		ABANDONED TENT	0			
Accepted Storage	U		Content Storable	0			
OWNER PRESENT	2		ABANDONED Structure	1			
Removed Tent	3		Content Not Storable	1			
OWNER PRESENT	1		ABANDONED TENT	0			
Removed tent but stored contents	T		Storable	U			
OWNER PRESENT	0		ABANDONED TENT	0			
Asked FC to Discard Tent	U		Not Storable	U			
Impounded Vehicle(s)	0		ABANDONED BEDROLL	0			
impounded venicle(s)	U		Storable				
Vehicle(s) -Left Premises	0		ABANDONED BEDROLL	0			
venicle(s) -Left Premises	U		Not Storable	U			

#### **STORAGE TOTALS**

Number of Bins	Bikes	Large Luggage Items	Large Items
0	0	0	1

#### EXHIBIT E: STORAGE INFO

Field Coordinators are responsible for ensuring that we log information about each tent/structure that is at the clean-up site. This includes regular, obstruction and hazard clean-ups.

Exh A - Inspection Photos














































































Exh B - Posting Photos



























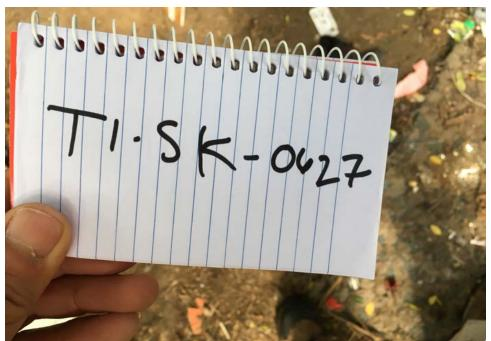


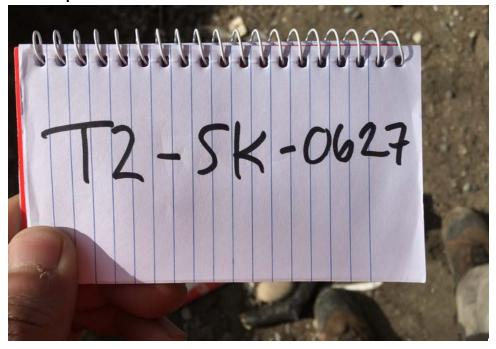






Exh D - Clean Up Photos
































## After Clean Photos















## **EXHIBIT E: STORAGE INFO**

**Encampment Response Team** 

	NE 70 <sup>th</sup> St to NE 75 <sup>th</sup> St and from Roosevelt Way NE to i-5 NB and under the Lake City Way		
Site Name:	on/off ramp	Date of Clean Up:	6/27/19

Field Coordinators are responsible for completing this form as part of the Site Journal. You should log the following –

- Tent owners who present and accept storage
- Tent owners who are present and indicate that they want their tent/belongings disposed of
- · Abandoned tents or items found in debris that we are storing
- Abandoned tents that we are disposing of

Each tent/structure should occupy one line so we can document if storage was offered, accepted or to explain why we disposed or stored items. After this form is complete, you will use the totals from this form to fill out the Storage Summary and Totals information.

**Tent Naming Convention:** T#-Initials-MonthDay **Example:** T1-JH-0428

Owner Name <b>or</b> Tent/Structure #	Owner Present?	Storage?	Not Storable? Check All That Apply	# of Bins	# of Bikes	# of Luggage	# of Large Items	Short Description
	⊠ Yes □ No	<ul><li>✓ Accepted</li><li>☐ Declined</li><li>☐ N/A</li></ul>	☐ Hazardous Material ☐ Human Waste ☐ Damaged	0	0	0	1	ask FC if he can store the her Art work and ask to discard the rest
T2-SK-0627	☐ Yes ⊠ No	☐ Accepted ☐ Declined ☑ N/A	<ul><li>☑ Hazardous Material</li><li>☑ Human Waste</li><li>☑ Damaged</li></ul>	0	0	0	0	Abandon structure with nothing storable.
	☐ Yes ☐ No	☐ Accepted ☐ Declined ☐ N/A	☐ Hazardous Material ☐ Human Waste ☐ Damaged					
	☐ Yes ☐ No	☐ Accepted ☐ Declined ☐ N/A	☐ Hazardous Material ☐ Human Waste ☐ Damaged					