

Encampment Response Team

SITE JOURNAL CONTENTS

Completed Site Journal

Exhibit A: Site Inspection Photos

Exhibit B: Site Posting Photos

Exhibit C: Outreach Report

Exhibit D: Clean Up & Storage Photos

Exhibit E: Storage Detail

A. SITE INSPECTION

To be filled out by the Field Coordinator prior to any Full Encampment Clean Up and as part of any Obstruction or Hazard Removal. Site Journals and photos should be saved in the appropriate folder in the G:\FAC\Encampments\Encampment clean ups directory.

CRS Listing:	1501 21st Ave S. Seatt	le, WA 98144		Date of First Inspection:			
Site Address:	Rainier Ave SB & I-90	EB ramp		_ Date of 0	Clean-Up:	5/28-29/19	
Inspection By:	Jeff Horan			CRS #: _ 19-00065385			
Referred By:	WSDOT, CSR, Commu	ınity			Photos to	FAS? ⊠ Yes □ No	
SITE OCCUPAN	ICY DATA (add add	ditional lines as no	eeded)				
Date of Inspection		Structures	Bed Rolls		Vehicles	TOTAL COUNT	
4/9/19	10	5	0		0	15	
SITE CHARAC	TERISICS	□ V □ N-	HEALTH CO	NDITIONS		N V N-	
Park		☐ Yes ☒ No	Disorganized	.1		⊠ Yes □ No	
Sidewalk		☐ Yes ⊠ No	Garbage/Bagge			⊠ Yes □ No	
	rater body or wetland	☐ Yes ⊠ No	Garbage/Loose			⊠ Yes □ No	
Impeding Roadwa Within 50ft of a G		☐ Yes ⊠ No	Garbage/Bulky			⊠ Yes □ No	
	uardraii	⊠ Yes □ No	Garbage/Metal			⊠ Yes □ No	
Heavy Traffic	and the although the attention	⊠ Yes □ No	Human Waste			⊠ Yes □ No	
lines	ne-blocking vehicle site	☐ Yes ⊠ No	Rats/Mice			⊠ Yes □ No	
Forested Area		⊠ Yes □ No	Hazardous Mat	erials		⊠ Yes □ No	
Play Area		□ Yes ⊠ No	Falling Tree or I	_imbs		☐ Yes ⊠ No	
Rented Area		□ Yes ⊠ No	Chemical Waste	e		⊠ Yes □ No	
Slope more than 2	27°	⊠ Yes □ No	Fires			⊠ Yes □ No	
Slide Zone		□ Yes ⊠ No	Criminal Activit	y (SPD respo	nse needed)	☐ Yes ⊠ No	
Fire Damage		□ Yes ⊠ No	Weapons			⊠ Yes □ No	
Fire Under low Ba	rrier:	□ Yes ⊠ No	Open Alcohol			⊠ Yes □ No	
Other:		□ Yes ⊠ No	Sharps			⊠ Yes □ No	
Other:		□ Yes ⊠ No	Property Dama	ge		☐ Yes ⊠ No	
	TOTAL COUNT:	4		_ 1	OTAL COUN	T: 13	

EXHIBIT A: SITE INSPECTION PHOTOS

During a site inspection, Field Coordinators should take photos of the following and store the photos in the appropriate G: Drive folder:

Cross Street Signs

- Photos of Individual Tents
- Vehicle/RVs/License Plates

- General Photos of the Encampment
- **Debris Fields**



Encampment Response Team

	NAVIG	ΑТ	ION TEA	M ASSESSMENT	
□ Full Encampment Clean Up □ Litter	Pick			☐ Remanded to SPU	\square Reported back to CRS
PRE-JOB SITE ASSESSMENT & INST	BIICTIC	N C		Cuncifications /Notes	
Uneven Terrain (Fall Protection Required)	⊠ Yes	_] No	Specifications/Notes	
Medical Waste	⊠ Yes		No		
Chemical Waste	⊠ Yes		No		
Chemical waste	△ res		INO		
SPU ASSESSMENT & INSTRUCTION	S Da	te			Requirements:
☐ Litter removed -area more than 20 feet from	om				☐ Field Coordinator accessed
active camp					
☐ Illegal Dumping -Encampment Related Tra	sh				
B. RESOURCE PLANNING					
SITE CREW ASSESSMENT <i>of</i> FIELD CONDITIO	NS				
IOD CITE INCTRUCTIONS				o 15 11 12 12 1	
JOB SITE INSTRUCTIONS				Specifications/Notes	
Fall Protection Required	☐ Yes		No		
Waste Hauling to Dump	⊠ Yes		No		
Waste Hauling to Other Location	⊠ Yes		No	-	
Vegetation Pruning	☐ Yes	\boxtimes	No		
Biohazard Waste	⊠ Yes		No	_	
EXTERNAL CONTRACTORS	Total		Description	on	
Number of Labor Crew Involved	6		Cascadia		
Number of Hazmat Crew Involved	1	_			
Number of Truck Drivers Approved	1	_			
Number of Full Time Days On-site Approved	2	_			
Number of Partial Days On-site Approved	0	_			
Total Hours Approved	16	-			
INTERNAL CLEAN UP TEAMS	Total		Description	on	
Number of Heavy Teams	1		WSDOT	-	
Number of Light Teams	2	_	Parks		
Number of Full Time Days On-site Approved	2	_			
Number of Partial Days On-site Approved	0	_			
Total Hours Approved	16	-			
STAGING LOCATION					
Date: 5/28-29/19 Time: 0900	Loca	tion	: S Bush	Pl & Poplar Ave S	



Encampment Response Team

C. PRE-CLEAN UP ACTIVITIES

EXHIBIT B: SITE POSTING PHOTOS

Cross Street Signs

- Close up to read post signage
- After Photos

- General Photos of the Encampment
- At a distance to view entire camp

Field Coordinators should take photos and collect photos from the Navigation Officers and store them photos in the appropriate G: Drive folder:

EXHIBIT C: OUTREACH REPORT

The Outreach Coordinator will provide a consolidated report for both pre-engagement and day-of activities of the outreach and Navigation team.

Date	Type	Location	Male Outreach	Female Outreach	Non-specific Gender	Total Number of People Contacted ✓
5/24/2019	Outreach	Rainier Ave S I-90 on ramp SB EB Ramp	4	4	0	8
5/28/2019	5/28/2019 Outreach Rainier Ave S I-90 on ramp SB EB Rai		9	4	0	13

D. DAY OF CLEAN-UP

For **regular encampment clean-ups**, all checklist items must be marked "Yes" at the start time of the event in order proceed with the clean-up. If for any reason the of the following questions are answered "No" – **the Field Coordinator must immediately halt the clean-up activities.** Hazard and Obstruction clean-ups are excluded from this.

FIELD COORDINATOR	James Shepard & James Lowma	n		
CHECKLIST for ENCAMPME	NT CLEAN UP			
Notice posting is 72 hours in advance	e of cleanup (Date:)	5/24/19	⊠ Yes	\square No
Cleanup is occurring on date specifie	ed in notice		⊠ Yes	\square No
Outreach was provided before the c	leanup (Date:)	5/24/19	⊠ Yes	\square No
Outreach team is present at cleanup	site		⊠ Yes	\square No
Personnel are ready to identify and	collect belongings		⊠ Yes	\square No
SPD or WSP officers are present to \boldsymbol{s}	upport cleanup		⊠ Yes	\square No
Crew is present and ready to suppor	t cleanup		⊠ Yes	\square No

EXHIBIT D: CLEAN-UP PHOTOS

Field Coordinators are responsible for ensuring that photos are taken to document the clean-up event and saved to the appropriate G: Drive folder. This includes pictures of site conditions, tents, storage, and before/after photos.

Photo of Storage Post

- Photos of Not Storable content
- Photos of Storable tents

- General Photos of the Encampment
- Tent/Structure Contents
- After Photos

SITE OCCUPANCY DATA

Day of Clean-up	Tents	Structures	Bed Rolls	Vehicles	TOTAL COUNT
5/28-29/19	10	5	0	0	15



Encampment Response Team

STORAGE SUMMARY

Total should equal total in Occupancy Data

TOTAL TENTS/STRUCTURES				
OWNER PRESENT	0	ABANDONED TENT/STRUCTURE	0	
Removed Property and Tent	U	Content Storable	U	
OWNER PRESENT	0	ABANDONED TENT	0	
Discarded Tent/Discarded Property	U	Content Not Storable	8	
OWNER PRESENT	0	ABANDONED TENT	0	
Discarded Tent / Stored property	0	Storable	0	
ABANDONED BEDROLL	0	ABANDONED TENT	0	
Storable	U	Not Storable		
ABANDONED BEDROLL	0	IMPOLINDED VEHICLE	0	
Not Storable		IMPOUNDED VEHICLE	U	

STORAGE TOTALS

Number of Bins	Bikes	Large Luggage Items	Large Items
0	0	0	0

EXHIBIT E: STORAGE INFO

Field Coordinators are responsible for ensuring that we log information about each tent/structure that is at the clean-up site.

Exh A - Inspection Photos

















































Exh B - Posting Photos
















































Exh D - Clean Up Photos

















































After Clean Photos











asistencia sobre contactos con la comunidad y sobre la vivienda, llame al:

211 or 206-461-3222




































EXHIBIT E: STORAGE INFO

Encampment Response Team

Site Name:	Rainier Ave S & I-90 EB Tunnel Entrance	Date of Clean Up:	5/28/2019

Field Coordinators are responsible for completing this form as part of the Site Journal. You should log the following –

- Tent owners who present and accept storage
- Tent owners who are present and indicate that they want their tent/belongings disposed of
- Abandoned tents or items found in debris that we are storing
- Abandoned tents that we are disposing of

Each tent/structure should occupy one line so we can document if storage was offered, accepted or to explain why we disposed or stored items. After this form is complete, you will use the totals from this form to fill out the Storage Summary and Totals information.

Tent Naming Convention: T#-Initials-MonthDay Example: T1-JH-0428

Owner Name or Tent/Structure #	Owner Present?	Storage?	Not Storable? Check All That Apply	# of Bins	# of Bikes	# of Luggage	# of Large Items	Short Description
T1-JS-0528	☐ Yes ⊠ No	☐ Accepted ☐ Declined ☑ N/A	□ Hazardous Material □ Human Waste □ Damaged	0	0	0	0	Tent floor was covered in Needles Tent smelled like gasoline.
T2-JS-0528	☐ Yes ⊠ No	☐ Accepted ☐ Declined ☑ N/A	☐ Hazardous Material ☐ Human Waste ☐ Damaged	0	0	0	0	No storable items
T3-JS-0528	□ Yes ⊠ No	☐ Accepted ☐ Declined ☑ N/A	☐ Hazardous Material ☐ Human Waste ☐ Damaged	0	0	0	0	Tent had no storable items. Tent had hole covered with duck tape and multiple needles inside.
T1-JL-0528	☐ Yes ⊠ No	☐ Accepted ☐ Declined ☑ N/A	☐ Hazardous Material ☐ Human Waste ☐ Damaged	0	0	0	0	Nothing storable- structure, garbage and rotting food inside.
T2-JL-0528	☐ Yes ⊠ No	☐ Accepted ☐ Declined ☑ N/A	☑ Hazardous Material☐ Human Waste☑ Damaged	0	0	0	0	Nothing storable- tent ripped, rotting food, garbage and syringes inside of tent.
T3-JL-0528	⊠ Yes □ No	☐ Accepted ☑ Declined ☐ N/A	☐ Hazardous Material ☐ Human Waste ☐ Damaged	0	0	0	0	Owner- w/f, 30's stated all left behind was garbage.

Updated 5/11/2017



EXHIBIT E: STORAGE INFO

Encampment Response Team

Owner Name or Tent/Structure #	Owner Present?	Storage?	Not Storable? Check All That Apply	# of Bins	# of Bikes	# of Luggage	# of Large Items	Short Description
T4-JL-05-28	⊠ Yes □ No	☐ Accepted ☑ Declined ☐ N/A	☐ Hazardous Material ☐ Human Waste ☐ Damaged	0	0	0	0	Owner- w/f, 30's stated all left behind was garbage.
T5-JL-0528	☐ Yes ⊠ No	☐ Accepted ☐ Declined ☑ N/A	☑ Hazardous Material☐ Human Waste☑ Damaged	0	0	0	0	Nothing storable- tent ripped, garbage, rotting food and syringes inside of tent.
	☐ Yes ☐ No	☐ Accepted ☐ Declined ☐ N/A	☐ Hazardous Material ☐ Human Waste ☐ Damaged					