

Encampment Response Team

JOURNAL CONTENTS

Exhibit E: Storage Detail

Exhibit A: Site Posting Photos Exhibit B: Clean Up & Storage Photos

A. SITE INSPECTION

To be filled out by the Field Coordinator prior to any Full Encampment Clean Up and as part of any Obstruction or Hazard Removal. Site Journals and photos should be saved in the appropriate folder in the <u>G:\FAC\Encampments\Encampment clean ups</u> directory.

		Date of	
CSR Listing:	5622 Corson Ave S	Inspection:	5/7/19
Site Address:	Corson Ave S and S Carstens Pl	Date of Clean-Up:	6/21/19
CSR Number:	19-000-91390		
Field Coordinator		Photos to	
(Initial Inspector):	Jeff Horan and Sili Kalepo	FAS?	🛛 Yes 🛛 No
Referred By:	Community, CSR		
Responding Field			
Coordinator:	James Shepard		

Field Coordinators are responsible for ensuring that photos are taken to document the clean-up event and saved to the appropriate G: Drive folder. This includes pictures of site conditions, tents, storage, and before/after photos.

SITE OCCUPANCY DATA

Date of Event	Tents	St	ructures	Bed Rolls	Vehicles	TOTAL	COUNT
5/7/19	0		2	0	0		2
SITE CHARACTER	ISICS			HEALTH CONDI	LIONS		
Park		🗆 Yes	🖾 No	Disorganized		🛛 Yes	🗆 No
Sidewalk		🗆 Yes	🖾 No	Garbage/Bagged		🛛 Yes	🗆 No
Within 50ft of a water	body or wetland	🗆 Yes	🛛 No	Garbage/Loose		🛛 Yes	🗆 No
Roadway		🗆 Yes	🖾 No	Garbage/Bulky Items		🛛 Yes	🗆 No
Within 50ft of a Guard	rail	🛛 Yes	🗆 No	Garbage/Metal		🛛 Yes	🗆 No
Heavy Traffic		🛛 Yes	🗆 No	Human Waste		🛛 Yes	🗆 No
Near Industrial Zone		🗆 Yes	🛛 No	Rats/Mice		🗆 Yes	🛛 No
Forested Area		🗆 Yes	🖾 No	Hazardous Materials		🛛 Yes	🗆 No
Play Area		🗆 Yes	🛛 No	Falling Tree or Limbs		🗆 Yes	🛛 No
Rented Area		🗆 Yes	🛛 No	Chemical Waste		🛛 Yes	🗆 No
Slope		🗆 Yes	🛛 No	Fires		🗆 Yes	🛛 No
Slide Zone		🗆 Yes	🛛 No	Criminal Activity		🗆 Yes	🛛 No
Fire		🗆 Yes	🛛 No	Weapons		🗆 Yes	🛛 No
Other: Fire Under low I	Barrier	🛛 Yes	🗆 No	Open Alcohol		🛛 Yes	🗆 No
Other:		🗆 Yes	🛛 No	Sharps		🗆 Yes	🛛 No
Other:		🗆 Yes	🛛 No	Property Damage		🗆 Yes	🖾 No
	TOTAL COUNT:	3	}		TOTAL COUNT:	g)



OBSTRUCTION/HAZARD

JOURNAL

Encampment Response Team

- □ Obstruction or Hazard Clean-up: Notice of Immediate Removal
- □ Obstruction Clean-up: 24 or more -hours of notice Number of Hours' Notice Was Given ____

Field Coordinators should take site photos. All collected photos including those from the Navigation Officers and store all photos in the appropriate G: Drive folder:



EXHIBIT A: SITE INSPECTION AND POSTING PHOTOS

During a site inspection, Field Coordinators should take photos of the following and store the photos in the appropriate G: Drive folder:

Documentation of the Actual
 Vehicles/RVs /License Plates
 Living in Vehicle
 Destruction or Hazard

OUTREACH REPORT

Outreach is not required for an obstruction or Hazard encampment removal. If provided attach documentation.

Date	Type ▼	Location	Male Outreach ▼	Female Outreach ▼	Non-specific Gender	Total Number of People Contacted ▼
6/19/2019	Outreach	Corson Underpass	5	3	0	8
6/20/2019	Outreach	Corson & Carlton	2	2	0	4

EXHIBIT C: CLEAN-UP PHOTOS

NAVIGATION TEAM ASSESSMENT

☑ Obstruction Removal	🗆 Emphasis Zone	Hazard Removal
Blocking intended use of facility		□ Safety of camper
Tent on side walk	-	Safety of others near and around camp
Tent on median adjacent to sidewalk		Safety of camper and others near and around camp

B. PRE-CLEAN UP ACTIVITIES

CHECKLIST for OBSTRUCTIONCLEAN UP

Notice posting in advance of cleanup (Date:) 06/17/2019 🛛 Yes 🗌 No Cleanup is occurring on date specified in notice 🛛 Yes 🗌 No Personnel are ready to identify and collect belongings 🛛 Yes 🗌 No SPD or WSP officers are present to support cleanup 🛛 Yes 🗌 No Crew is present and ready to support cleanup 🛛 Yes 🗌 No NOT REQUIRED but PROVIDED: (Date:) 06/20/2019_____ Outreach was provided before or day of the cleanup 🗆 Yes 🛛 No (Date:) ______ **Emphasis Zone** 🗆 Yes 🛛 No



C. RESOURCE PLANNING

SITE CREW ASSESSMENT of FIELD CONDITIONS

JOB SITE INSTRUCTIONS			Specifications/Notes
Fall Protection Required	🗆 Yes	🛛 No	
Waste Hauling to Dump	🛛 Yes	🗆 No	
Waste Hauling to Other Location	🛛 Yes	🗆 No	
Vegetation Pruning	🗆 Yes	🖾 No	
Biohazard Waste	🛛 Yes	🗆 No	
Number of Internal City Labor Crew Involved	4	Cascadia	
Number of Hazmat Crew Involved	1		
Number of Truck Drivers Approved	1		
Number of Full Time Days On-site Approved	1		
Number of Partial Days On-site Approved	0		
Total Hours Approved	8		

SITE OCCUPANCY DATA (Include photos of Site that depicts the number of Tents, Bedrolls and Structures)

Day of Clean-up	Tents	Structures	Bed Rolls	Vehicles	TOTAL COUNT
6/21/19	0	1	0	0	1


STORAGE SUMMARY Total should equal total in Occupancy Data

TOTAL TENTS/STRUCTURES/BEDROLL/VEHIC	CLES		
OWNER PRESENT	0	ABANDONED TENT or Structure	0
Accepted Storage	0	Content Storable	0
OWNER PRESENT	0	ABANDONED TENT or Structure	1
Removed Tent	0	Content Not Storable	L
OWNER PRESENT	0	ABANDONED BEDROLL	0
Removed tent but stored contents	0	Storable	0
ABANDONED TENT	0	ABANDONED BEDROLL	0
Not Storable	0	Not Storable	0
Impounded Vehicle(s)	0	Vehicle(s) -Left Premises	0

Storage Totals

Number of Bins	Bikes	Large Luggage Items	Large Items
0	0	0	0


Exh A - Inspection Photos



















Exh B - Posting Photos









Hilly City of Seattle

ORDER TO REMOVE ALL PERSONAL PROPERTY ORDEN DE RETIRAR TODOS LOS BIENES PERSONALES NOTICE/AVISO

LOCATION/ UBICACIÓN

Corson Ave S (including under the overpass) to S Homer St to Airport Way S

d by the ter. Any

AY(S)/ DÍA(S)	DATE(S)/ FECHA(S)	START TIME (RANGE)/ HORA DE INICIO (RANGO
lay/Viernes	6/21/19	Ugu


FOR OUTREACH AND HOUSING SUPPORT CALL:


211 or 206-461-3222

























Exh D - Clean Up Photos
























After Clean Photos



















EXHIBIT E: STORAGE INFO

Encampment Response Team

Site Name: Corson Ave S & S Carstens Place

Date of Clean Up: 6/21/19

Field Coordinators are responsible for completing this form as part of the Site Journal. You should log the following –

- Tent owners who present and accept storage
- Tent owners who are present and indicate that they want their tent/belongings disposed of
- Abandoned tents or items found in debris that we are storing
- Abandoned tents that we are disposing of

Each tent/structure should occupy one line so we can document if storage was offered, accepted or to explain why we disposed or stored items. After this form is complete, you will use the totals from this form to fill out the Storage Summary and Totals information.

Tent Naming Convention: T#-Initials-Month Day Example

Example: T1-JH-0428

Owner Name or Tent/Structure #	Owner Present?	Storage?	Not Storable? Check All That Apply	# of Bins	# of Bikes	# of Luggage	# of Large Items	Short Description
T1-JS-0621	⊠ Yes □ No	 □ Accepted ☑ Declined □ N/A 	 □ Hazardous Material □ Human Waste ☑ Damaged 	0	0	0	0	No storable items. Lots of food debris and garbage. White male in 50's asked FC to dispose of structure and items inside after he removed his things.
	□ Yes □ No	 Accepted Declined N/A 	 Hazardous Material Human Waste Damaged 					
	□ Yes □ No	 Accepted Declined N/A 	 Hazardous Material Human Waste Damaged 					
	□ Yes □ No	 Accepted Declined N/A 	 Hazardous Material Human Waste Damaged 					
	□ Yes □ No	 Accepted Declined N/A 	 Hazardous Material Human Waste Damaged 					