

Encampment Response Team

SITE JOURNAL CONTENTS

- Completed Site Journal
- Exhibit A: Site Inspection Photos
- Exhibit B: Site Posting Photos
- Exhibit C: Outreach Report
- Exhibit D: Clean Up & Storage Photos
- Exhibit E: Storage Detail

A. SITE INSPECTION

To be filled out by the Field Coordinator prior to any Full Encampment Clean Up and as part of any Obstruction or Hazard Removal. Site Journals and photos should be saved in the appropriate folder in the <a href="mailto:site-sup-number-sup-nu

Site:	22 nd & Grand (From State St. to Holgate)(23 rd Ave S to Rainier) Date of First Inspection: 11-			11-14-2018	
Site Address:	Rainier Ave S to 23rd	Ave S from S Holgate St	to S State St Date	of Clean-Up:	11-28-2018
Inspection By:	J. Shepard	82-02			
Referred By:	SERIS, Community			Photos to F	AS? ⊠ Yes □ No
SITE OCCUPAN	CV DATA				
Date of Inspection		Structures	Bed Rolls	Vehicles	TOTAL COUNT
11-14-2018	15	6	0	0	21
11 1 1 2010		Ŭ.			
SITE CHARACT	TERISICS		HEALTH CONDITIO	NS	
Park		☐ Yes ⊠ No	Disorganized		⊠ Yes □ No
Sidewalk		⊠ Yes □ No	Garbage/Bagged		⊠ Yes □ No
Within 50ft of a w	ater body or wetland	☐ Yes ⊠ No	Garbage/Loose		oxtimes Yes $oxtimes$ No
Roadway		\square Yes \boxtimes No	Garbage/Bulky Items		oxtimes Yes $oxtimes$ No
Within 50ft of a G	uardrail	\square Yes \boxtimes No	Garbage/Metal		oxtimes Yes $oxtimes$ No
Heavy Traffic		☐ Yes ⊠ No	Human Waste		☐ Yes ⊠ No
Near Industrial Zo	ne	☐ Yes ⊠ No	Rats/Mice		☐ Yes ⊠ No
Forested Area		\square Yes \boxtimes No	Hazardous Materials		☐ Yes ⊠ No
Play Area		☐ Yes ☒ No	Falling Tree or Limbs		☐ Yes ⊠ No
Rented Area		☐ Yes ⊠ No	Chemical Waste		oxtimes Yes $oxtimes$ No
Slope		☐ Yes ⊠ No	Fires		\square Yes \boxtimes No
Slide Zone		☐ Yes ⊠ No	Criminal Activity		oxtimes Yes $oxtimes$ No
Fire		☐ Yes ⊠ No	Weapons		☐ Yes ⊠ No
Other:		☐ Yes ⊠ No	Open Alcohol		⊠ Yes □ No
Other:		☐ Yes ⊠ No	Sharps		⊠ Yes □ No
Other:		□ Yes ⊠ No	Property Damage		☐ Yes ⊠ No
	TOTAL COUNT:	1		TOTAL COUNT	9

EXHIBIT A: SITE INSPECTION PHOTOS

During a site inspection, Field Coordinators should take photos of the following and store the photos in the appropriate G: Drive folder:

- Cross Street Signs
- General Photos of the Encampment
- Photos of Individual Tents
- Debris Fields

- Obstructions or Hazards
- Vehicles/RVs /License Plates



Encampment Response Team

	N	AVIG	ΑТ	ION TE	AM ASSESSMENT		
☑ Full Encampment Clean Up	☐ Obstruction	n Ren	nova	I	☐ Hazard Removal		Cleared by scheduled ontractors- FAS
	☐ Tent on s	Tent on side walk			☐ Safety of Occupant		
	☐ Blocking int facility		g intended use of		☐ Safety of other near araround camp	nd 🗆	Remand to SPU
PRE-JOB SITE ASSESSMEN	NT & INSTRU	СТІС	NS		Specifications/Notes		
Uneven Terrain (Fall Protection Re	equired)	□ Yes	\boxtimes	No			
Waste Hauling to Dump		⊠ Yes] No			
Waste Hauling to Other Location		⊠ Yes] No			
SPU ASSESSMENT & INST	RUCTIONS	Da	te			Require	ments:
☐ Litter removed -area more that	an 20 feet from					☐ Field C	Coordinator accessed
active camp							
☐ Illegal Dumping -Encampment	Related Trash						
B. RESOURCE PLAN	INING						
SITE CREW ASSESSMENT of FIELD	CONDITIONS						
JOB SITE INSTRUCTIONS					Specifications/Notes		
Fall Protection Required		Yes	\boxtimes	No			
Waste Hauling to Dump		Yes		No			
Waste Hauling to Other Location	\boxtimes	Yes		No			
Vegetation Pruning		Yes	\boxtimes	No			
Biohazard Waste	\boxtimes	Yes		No			
EXTERNAL CONTRACTORS	To	tal		Descrip	tion		
Number of Labor Crew Involved		4		-	a with Trailer		
Number of Hazmat Crew Involved		1	_	G ustau.	a men maner		
Number of Truck Drivers Approved		1	_				
Number of Full Time Days On-site A	nnroved	1	_				
Number of Partial Days On-site App		0	-				
		8	_				
Total Hours Approved		8					
INTERNAL CLEAN UP TEAM	IS To	tal		Descrip	tion		
Number of Heavy Teams		1	_	WSDOT	Backhoe and Excavator		
Number of Light Teams		3	_	Parks lig	ght Teams, Parks Packer and	10 yard Dur	np
Number of Full Time Days On-site A	pproved	1	_				
Number of Partial Days On-site App	roved	0	_				
Total Hours Approved		8					
STACING LOCATION							
STAGING LOCATION Date: 11-28-2018 Time:	0900	Loca	ition	: 22 nd 8	& S Grand		

C. PRE-CLEAN UP ACTIVITIES



Encampment Response Team

General Photos of the Encampment

☑ Regular Encampment Clean-up: 72-hour Notice

☐ **Obstruction or Hazard Clean-up:** Notice of Immediate Removal

Cross Street Signs

- Postings on Individual Tents
- Postings within the Vicinity

Documentation of the Actual Obstruction or Hazard

Field Coordinators should take photos and collect photos from the Navigation Officers and store them photos in the appropriate G: Drive folder:

EXHIBIT C: OUTREACH REPORT

The Outreach Coordinator will provide a consolidated report for both pre-engagement and day-of activities of the outreach and Navigation team.

Date	Туре	Location	Male Outreach	Female Outreach	Non-specific Gender	Total Number of People Contacted ✓
11/26/2018	Outreach	22nd & Hill	12	4	0	16
11/27/2018	Outreach	22nd & Hill	2	6	0	8
11/28/2018	Outreach	22nd & Grand	17	4	3	24

D. DAY OF CLEAN-UP

For **regular encampment clean-ups**, all checklist items must be marked "Yes" at the start time of the event in order proceed with the clean-up. If for any reason the of the following questions are answered "No" – **the Field Coordinator must immediately halt the clean-up activities**. Hazard and Obstruction clean-ups are excluded from this.

FIELD COORDINATOR James S	Shepard			
CHECKLIST for ENCAMPMENT CLI	EAN UP			
Notice posting is 72 hours in advance of clear	nup (Date:)	11-20-2018		\square No
Cleanup is occurring on date specified in noti	ice			\square No
Outreach was provided before the cleanup (I	Date:)	11-27-2018	⊠ Yes	\square No
Outreach team is present at cleanup site				\square No
Personnel are ready to identify and collect be	elongings			\square No
SPD or WSP officers are present to support c	leanup			□ No
Crew is present and ready to support cleanup	ρ			☐ No

EXHIBIT D: CLEAN-UP PHOTOS

Field Coordinators are responsible for ensuring that photos are taken to document the clean-up event and saved to the appropriate G: Drive folder. This includes pictures of site conditions, tents, storage, and before/after photos.

- Cross Street SignsGeneral Photos of the Encampment
- Photos of Tent ID Numbers
- Individual Tent Contents
- Photos of Storage Bin Contents
- After Photos

SITE OCCUPANCY DATA

Day of Clean-up	Tents	Structures	Bed Rolls	Vehicles	TOTAL COUNT
11-28-2018	10	6	0	1RV	17



Encampment Response Team

STORAGE SUMMARY

Total should equal total in Occupancy Data

TOTAL TENTS/STRUCTURES/BEDROLL/VEHICLES							
OWNER PRESENT	0	ABANDONED TENT	0				
Accepted Storage	U	Content Storable	0				
OWNER PRESENT	4	ABANDONED TENT	F				
Removed Tent	4	Content Not Storable	3				
OWNER PRESENT	0	ABANDONED TENT	0				
Removed tent but stored contents	U	Storable	0				
OWNER PRESENT	,	ABANDONED TENT	F				
Asked FC to Discard Tent	2	Not Storable	3				
Impounded Vehicle(s)	0	ABANDONED BEDROLL	. 0				
impounded verticle(s)	U	Storable	0				
Vehicle(s) -Left Premises	0	ABANDONED BEDROLL	- 0				
vernicle(s) -Left Premises	U	Not Storable	0				

STORAGE TOTALS

Number of Bins	Bikes	Large Luggage Items	Large Items
0	0	0	0

EXHIBIT E: STORAGE INFO

Field Coordinators are responsible for ensuring that we log information about each tent/structure that is at the clean-up site. This includes regular, obstruction and hazard clean-ups.

Exh A - Inspection Photos

















































































Exh B - Posting Photos

























































































Exh D - Clean Up Photos






























































































































City of Seattle


















After Clean Photos





































EXHIBIT E: STORAGE INFO

Encampment Response Team

Site Name: 22 nd 8	Grand	Date of Clean Up:	11-28-2018

Field Coordinators are responsible for completing this form as part of the Site Journal. You should log the following –

- Tent owners who present and accept storage
- Tent owners who are present and indicate that they want their tent/belongings disposed of
- Abandoned tents or items found in debris that we are storing
- Abandoned tents that we are disposing of

Each tent/structure should occupy one line so we can document if storage was offered, accepted or to explain why we disposed or stored items. After this form is complete, you will use the totals from this form to fill out the Storage Summary and Totals information.

Tent Naming Convention: T#-Initials-MonthDay **Example:** T1-JH-0428

Owner Name or Tent/Structure #	Owner Present?	Storage?	Not Storable? Check All That Apply	# of Bins	# of Bikes	# of Luggage	# of Large Items	Short Description
T1-JS-1128	☐ Yes ⊠ No	☐ Accepted ☐ Declined ☒ N/A	☐ Hazardous Material ☐ Human Waste ☑ Damaged	0	0	0	0	This structure was just a tarp covering 2x4's that where the frame. There was nothing inside to store. Needles and a broken chair, and old mattress was all FC found.
T2-JS-1128	□ Yes ⊠ No	☐ Accepted ☐ Declined ☑ N/A	☐ Hazardous Material ☐ Human Waste ☑ Damaged	0	0	0	0	This structure was full of cardboard and very old chicken pieces.
T3-JS-1128	□ Yes ⊠ No	☐ Accepted ☐ Declined ☑ N/A	☐ Hazardous Material ☐ Human Waste ☑ Damaged	0	0	0	0	This Tent was filled with debris. The the smell of urine and feces very strong. This camper was rushed to the Hospital upon arrival to site. FC and Cascadia went through soiled items to make sure there weren't any tools or salvageable belongings. Tent had old food inside throughout.
T4-JS-1128	☐ Yes ⊠ No	☐ Accepted ☐ Declined ☑ N/A	☐ Hazardous Material ☐ Human Waste ☑ Damaged	0	0	0	0	Structure was falling apart. It was not safe for FC or vendors to enter. FC checked for storable items as we dismantled the structure.
T5-JS-1128	☐ Yes ⊠ No	☐ Accepted ☐ Declined ☑ N/A	☐ Hazardous Material ☐ Human Waste ☑ Damaged	0	0	0	0	Very strong smell of Urine. It was to the stage of Ammonia to FC senses. Tent had urine bottles inside and bedding that had the smell of urine.