

SITE JOURNAL

Encampment Response Team

SITE JOURNAL CONTENTS

Completed Site Journal

Exhibit A: Site Inspection PhotosExhibit B: Site Posting Photos

• Exhibit C: Outreach Report

Exhibit D: Clean Up & Storage Photos

• Exhibit E: Storage Detail

A. SITE INSPECTION

To be filled out by the Field Coordinator prior to any Full Encampment Clean Up and as part of any Obstruction or Hazard Removal. Site Journals and photos should be saved in the appropriate folder in the S:\FAC\Encampment clean ups directory.

Site:	Alaska to Western & Marion to Yesler			Date of First Inspection:	11-14-17
Site Address:	Alaska to Western & I	Marion to Yesler	Date of Clean-Up:	11-21-17	
Inspection By:	Jeff Horan			SERIS # 899-05, 81	L-24
Referred By:	SERIS and community	1		Photos to	FAS? ⊠ Yes □ No
SITE OCCUPAN	CY DATA				
Date of Inspection		Structures	Bed Rolls	Vehicles	TOTAL COUNT
11-14-17	12	0	0	0	12
	·	·			·
SITE CHARACT	TERISICS		HEALTH CON	NDITIONS	
Park		\square Yes \boxtimes No	Disorganized		⊠ Yes □ No
Sidewalk		oxtimes Yes $oxtimes$ No	Garbage/Bagged	i	oxtimes Yes $oxtimes$ No
Within 50ft of a wa	ater body or wetland	☐ Yes ⊠ No	Garbage/Loose		⊠ Yes □ No
Roadway		☐ Yes ⊠ No	Garbage/Bulky I	tems	⊠ Yes □ No
Within 50ft of a Gu	uardrail	☐ Yes ⊠ No	Garbage/Metal		⊠ Yes □ No
Heavy Traffic		oxtimes Yes $oxtimes$ No	Human Waste		oxtimes Yes $oxtimes$ No
Near Industrial Zoi	ne	□ Yes ⊠ No	Rats/Mice		☐ Yes ⊠ No
Forested Area		\square Yes \boxtimes No	Hazardous Mate	rials	⊠ Yes □ No
Play Area		□ Yes ⊠ No	Falling Tree or Li	mbs	☐ Yes ⊠ No
Rented Area		□ Yes ⊠ No	Chemical Waste		☐ Yes ⊠ No
Slope		□ Yes ⊠ No	Fires		☐ Yes ⊠ No
Slide Zone		□ Yes ⊠ No	Criminal Activity	,	⊠ Yes □ No
Fire		□ Yes ⊠ No	Weapons		☐ Yes ⊠ No
Other:		□ Yes ⊠ No	Open Alcohol		⊠ Yes □ No
Other:		□ Yes ⊠ No	Sharps		⊠ Yes □ No
Other:		□ Yes ⊠ No	Property Damag	e	□ Yes ⊠ No
					10
	TOTAL COUNT:	2		TOTAL COUN	IT: 10

EXHIBIT A: SITE INSPECTION PHOTOS

During a site inspection, Field Coordinators should take photos of the following and store the photos in the appropriate G: Drive folder:

Cross Street Signs

- Photos of Individual Tents
- Obstructions or Hazards

- General Photos of the Encampment
- Debris Fields

Vehicles/RVs /License Plates



SITE JOURNAL

Encampment Response Team

	N	AVIG	ΑТ	ION TE	AM ASSESSMENT		
☑ Full Encampment Clean Up	○ Obstruction Removal			I	☑ Hazard Removal		Cleared by scheduled ntractors- FAS
	□ Tent on s	ide w	alk		☑ Safety of Occupant		
	☐ Blocking ir facility	itende	d use	e of	☐ Safety of other near ar around camp	nd 🗆	Remand to SPU
PRE-JOB SITE ASSESSME	NT & INSTRU	ICTIC	NS		Specifications/Notes		
Uneven Terrain (Fall Protection Re	equired)	□ Yes	\boxtimes	No			
Waste Hauling to Dump	[⊠ Yes		l No			
Waste Hauling to Other Location	[□ Yes	\boxtimes	No			
SPU ASSESSMENT & INST	RUCTIONS	Da	te			Require	ments:
☐ Litter removed -area more that							oordinator accessed
active camp							
☐ Illegal Dumping -Encampment	t Related Trash						
JOB SITE INSTRUCTIONS Fall Protection Required Waste Hauling to Dump Waste Hauling to Other Location Vegetation Pruning Biohazard Waste		Yes Yes Yes Yes Yes Yes		No No No No	Specifications/Notes		
EXTERNAL CONTRACTORS	То	tal		Descript	tion		
Number of Labor Crew Involved		4	_	Cascadia	a		
Number of Hazmat Crew Involved		1	_				
Number of Truck Drivers Approved		1	_				
Number of Full Time Days On-site A	pproved	1	_				
Number of Partial Days On-site App	roved	0					
Total Hours Approved		8					
INTERNAL CLEAN UP TEAM Number of Heavy Teams	1S To	tal 0		Descript	tion		
Number of Light Teams		0	_				
Number of Full Time Days On-site A	pproved	0	_				
Number of Partial Days On-site App		0	_				
Total Hours Approved		0	- 				
STAGING LOCATION Date: 11/21/17 Time:	8:30 am	Loca	ation	: Alask	an Way & Yesler		

C. PRE-CLEAN UP ACTIVITIES



SITE JOURNAL

Encampment Response Team

EXHIBIT B:	SITE	POSTING	PHOTOS
LAIIIDII D	. JIIL	1 0311110	

General Photos of the Encampment

- ☑ Regular Encampment Clean-up: 72-hour Notice
- ☐ **Obstruction or Hazard Clean-up:** Notice of Immediate Removal
- Cross Street Signs

- Postings on Individual Tents
- Postings within the Vicinity
- Documentation of the Actual Obstruction or Hazard

Field Coordinators should take photos and collect photos from the Navigation Officers and store them photos in the appropriate G: Drive folder:

EXHIBIT C: OUTREACH REPORT

The Outreach Coordinator will provide a consolidated report for both pre-engagement and day-of activities of the outreach and Navigation team.

D. DAY OF CLEAN-UP

For **regular encampment clean-ups**, all checklist items must be marked "Yes" at the start time of the event in order proceed with the clean-up. If for any reason the of the following questions are answered "No" – **the Field Coordinator must immediately halt the clean-up activities.** Hazard and Obstruction clean-ups are excluded from this.

Marlan Teeters			
ENT CLEAN UP			
ice of cleanup (Date:)	11/14/17	⊠ Yes	□ No
ied in notice			□ No
cleanup (Date:)	11/16/17		□ No
ıp site			□ No
d collect belongings			☐ No
support cleanup			☐ No
ort cleanup			☐ No
f	Marlan Teeters ENT CLEAN UP nce of cleanup (Date:) fied in notice cleanup (Date:) up site d collect belongings support cleanup ort cleanup	ENT CLEAN UP nce of cleanup (Date:) fied in notice cleanup (Date:) up site d collect belongings support cleanup	ENT CLEAN UP Ince of cleanup (Date:) Ince of

EXHIBIT D: CLEAN-UP PHOTOS

Field Coordinators are responsible for ensuring that photos are taken to document the clean-up event and saved to the appropriate G: Drive folder. This includes pictures of site conditions, tents, storage, and before/after photos.

Cross Street Signs

- Photos of Tent ID Numbers
- Photos of Storage Bin Contents

- General Photos of the Encampment
- Individual Tent Contents
- After Photos

SITE OCCUPANCY DATA

Day of Clean-up	Tents	Structures	Bed Rolls	Vehicles	TOTAL COUNT
11-21-17	12	0	0	0	12

STORAGE SUMMARY

Total should equal total in Occupancy Data

TOTAL TENTS/STRUCTURES			
OWNER PRESENT	0	ABANDONED TENT	2
Accepted Storage	U	Content Storable	2
OWNER PRESENT	г	ABANDONED TENT	0
Removed Tent	5	Content Not Storable	U
OWNER PRESENT	2	ABANDONED TENT	0
Removed tent but stored contents	2	Storable	U
OWNER PRESENT	2	ABANDONED TENT	1
Asked FC to Discard Tent	2	Not Storable	1



STORAGE TOTALS

Number of Bins	Bikes	Large Luggage Items	Large Items	
3	1	0	1	

EXHIBIT E: STORAGE INFO

Field Coordinators are responsible for ensuring that we log information about each tent/structure that is at the clean-up site. This includes regular, obstruction and hazard clean-ups.

Exhibit A: Site Inspection








































Area Cleanup Is Scheduled for / La limpieza de la zona está progr

DATE(S)/ FECHA(S)

ORDER TO REMOVE ALL PERSONAL PROPERTY DEN DE RETIRAR TODOS LOS BIENES PERSONALES

NOTICE/AVISO


G City of Seattle

Ave & Marion St to Yesler

Way

Alaska Way to Western

LOCATION/ UBICACIÓN

































































Exhibit D: Site Clean up






















































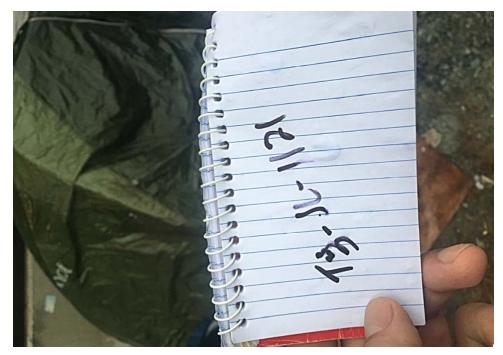



























































EXHIBIT E: STORAGE INFO

Encampment Response Team

Site Name:	Alaskan Way to Western & Marion to Yesler	Date of Clean Up:	11-21=17

Field Coordinators are responsible for completing this form as part of the Site Journal. You should log the following –

- Tent owners who present and accept storage
- Tent owners who are present and indicate that they want their tent/belongings disposed of
- Abandoned tents or items found in debris that we are storing
- Abandoned tents that we are disposing of

Each tent/structure should occupy one line so we can document if storage was offered, accepted or to explain why we disposed or stored items. After this form is complete, you will use the totals from this form to fill out the Storage Summary and Totals information.

Tent Naming Convention: T#-Initials-MonthDay Example: T1-JH-0428

Owner Name or Tent/Structure #	Owner Present?	Storage?	Not Storable? Check All That Apply	# of Bins	# of Bikes	# of Luggage	# of Large Items	Short Description
T1-JL-1121	☐ Yes ⊠ No	☐ Accepted☐ Declined☐ N/A	☐ Hazardous Material ☐ Human Waste ☑ Damaged	1	0	0	0	Stored-black bag w/ bible and misc items
T2-JL-1121	☐ Yes ☑ No	☐ Accepted ☐ Declined ☑ N/A	☐ Hazardous Material ☐ Human Waste ☑ Damaged	0	0	0	0	Nothing stored-tent ripped moldy wet clothing and garbage inside
T3-JL-1121	⊠ Yes □ No	☐ Accepted ☑ Declined ☐ N/A	☐ Hazardous Material ☐ Human Waste ☐ Damaged	0	0	0	0	Owner-left behind was garbage.
T1-MJT-1121	⊠ Yes □ No	☐ Accepted ☑ Declined ☐ N/A	☐ Hazardous Material ☑ Human Waste ☑ Damaged	0	0	0	0	Owner was present and accepted shelter with REACH. Owner said everything left behind was garbage. Nothing storable left in tent. Tent had a strong smell of ammonia and was wet.
	☐ Yes ⊠ No	☐ Accepted☐ Declined☐ N/A	☐ Hazardous Material ☐ Human Waste ☐ Damaged	1	0	0	1	Owner was not present but tent-mate gave us her belongings to store. Tent-mate went with UGM with the rest of the tent contents.
	⊠ Yes □ No	☐ Accepted☐ Declined☐ N/A	☐ Hazardous Material ☐ Human Waste ☐ Damaged	1	1	0	0	Owner took most of the tent contents and the tent. Owner left a bicycle and a bin with personal items for storage by field coordinator. What was left was garbage according to the owner.

Updated 5/11/2017