

SITE JOURNAL CONTENTS

- Completed Site Journal
- Exhibit A: Site Inspection Photos
- Exhibit B: Site Posting Photos
- Exhibit C: Outreach Report
- Exhibit D: Clean Up & Storage Photos
- Exhibit E: Storage Detail

A. SITE INSPECTION

To be filled out by the Field Coordinator prior to any Full Encampment Clean Up and as part of any Obstruction or Hazard Removal. Site Journals and photos should be saved in the appropriate folder in the <u>G:\FAC\Encampments\Encampment clean ups</u> directory.

Site Name:	Utah between Dawson and Hudson	nspection:	07/0	7/17		
Site Address:	Utah between Dawson and Hudson	Date of Clean-L				
Inspection By:	James Lohman and Marlan Teeters	SERIS #	2417-02			
Referred By:	SERIS, Community,		Photos to	FAS?	🛛 Yes	🗆 No

SITE OCCUPANCY DATA

Tents	Structures	Bed Rolls	Vehicles	TOTAL COUNT
3	1	0	2	6

HEALTH CONDITIONS

SITE	CHARACTERISICS	;

TOTAL COUNT:	4	TOTAL COUNT:	11
Other:	🗆 Yes 🗌 No	Sharps	🗆 Yes 🗌 No
Other:	🗆 Yes 🗌 No	Open Alcohol	🛛 Yes 🗌 No
Fire	🛛 Yes 🗌 No	Weapons	🗆 Yes 🛛 No
Slide Zone	🗆 Yes 🛛 No	Criminal Activity	🛛 Yes 🛛 No
Slope	🗆 Yes 🛛 No	Fires	🛛 Yes 🗌 No
Rented Area	🗆 Yes 🛛 No	Chemical Waste	🛛 Yes 🗌 No
Play Area	🗆 Yes 🛛 No	Falling Tree or Limbs	🗆 Yes 🛛 No
Forested Area	🗆 Yes 🛛 No	Hazardous Materials	🛛 Yes 🗌 No
Near Industrial Zone	🛛 Yes 🗌 No	Rats/Mice	🗆 Yes 🛛 No
Heavy Traffic	🗆 Yes 🛛 No	Human Waste	🛛 Yes 🗌 No
Within 50ft of a Guardrail	🗆 Yes 🛛 No	Garbage/Metal	🛛 Yes 🛛 No
Roadway	🖾 Yes 🗌 No	Garbage/Bulky Items	🛛 Yes 🗌 No
Within 50ft of a water body or wetland	🗆 Yes 🛛 No	Garbage/Loose	🛛 Yes 🛛 No
Sidewalk	🖾 Yes 🗌 No	Garbage/Bagged	🛛 Yes 🗌 No
Park	🗆 Yes 🛛 No	Disorganized	🛛 Yes 🛛 No

EXHIBIT A: SITE INSPECTION PHOTOS

During a site inspection, Field Coordinators should take photos of the following and store the photos in the appropriate G: Drive folder:

- Cross Street Signs
 - General Photos of the Encampment
- Photos of Individual TentsDebris Fields
- Obstructions or Hazards
- Vehicles/RVs /License Plates

NAVIGATION TEAM ASSESSMENT

Full Encampment Clean Up 🛛 Obstr	uction Removal	Hazard Removal	Litter Pick Only
PRE-JOB SITE ASSESSMENT & INS	TRUCTIONS	Specifications/Notes	
Uneven Terrain (Fall Protection Required)	🗆 Yes 🛛 No		
Waste Hauling to Dump	🖾 Yes 🛛 No		
Waste Hauling to Other Location	🛛 Yes 🗌 No		



B. RESOURCE PLANNING

SITE CREW ASSESSMENT of FIELD CONDITIONS

JOB SITE INSTRUCTIONS				Specifications/Notes
Fall Protection Required	🗆 Yes	\boxtimes	No	
Waste Hauling to Dump	🛛 Yes		No	
Waste Hauling to Other Location	🛛 Yes		No	
Vegetation Pruning	🛛 Yes		No	
Biohazard Waste	🛛 Yes		No	
EXTERNAL CONTRACTORS	Total		Descriptio	on
Number of Labor Crew Involved	4			
Number of Hazmat Crew Involved	1	_		
Number of Truck Drivers Approved	1	_		
Number of Full Time Days On-site Approved	1	-		
Number of Partial Days On-site Approved	0	_		
Total Hours Approved	8			
INTERNAL CLEAN UP TEAMS	Total		Descriptio	on
Number of Heavy Teams	0			
Number of Light Teams	00	_		
Number of Full Time Days On-site Approved	0	_		
Number of Partial Days On-site Approved	0	-		
Total Hours Approved	0			
STAGING LOCATION				
Date: 7/13/17 Time: 8:30	Loca	tion	: Utah	

C. PRE-CLEAN UP ACTIVITIES

EXHIBIT B: SITE POSTING PHOTOS

- Regular Encampment Clean-up: 72 hour Notice
- □ Obstruction or Hazard Clean-up: Notice of Immediate Removal
- Cross Street Signs
- General Photos of the Encampment
- Postings on Individual TentsPostings within the Vicinity
- Documentation of the Actual Obstruction or Hazard

Field Coordinators should take photos and collect photos from the Navigation Officers and store them photos in the appropriate G: Drive folder:



EXHIBIT C: OUTREACH REPORT

The Outreach Coordinator will provide a consolidated report for both pre-engagement and day-of activities of the outreach and Navigation team.



D. DAY OF CLEAN-UP

For **regular encampment clean-ups**, all checklist items must be marked "Yes" at the start time of the event in order proceed with the clean-up. If for any reason the of the following questions are answered "No" – **the Field Coordinator must immediately halt the clean-up activities.** Hazard and Obstruction clean-ups are excluded from this.

FIELD COORDINATOR	Marlan Teeters	
CHECKLIST for ENCAMP	MENT CLEAN UP	
Notice posting is 72 hours in adva	ance of cleanup	🖂 Yes 🗌 No
Cleanup is occurring on date spee	cified in notice	🖂 Yes 🗌 No
Outreach was provided before th	e cleanup	🖂 Yes 🛛 No
Outreach team is present at clear	nup site	🖂 Yes 🛛 No
Personnel are ready to identify a	nd collect belongings	🛛 Yes 🗌 No
SPD or WSP officers are present t	o support cleanup	🛛 Yes 🗌 No
Crew is present and ready to sup	port cleanup	🛛 Yes 🗌 No

EXHIBIT D: CLEAN-UP PHOTOS

General Photos of the Encampment

Field Coordinators are responsible for ensuring that photos are taken to document the clean-up event and saved to the appropriate G:Drive folder. This includes pictures of site conditions, tents, storage and before/after photos.

Cross Street Signs

- Photos of Tent ID NumbersIndividual Tent Contents
- Photos of Storage Bin Contents
- After Photos

STORAGE SUMMARY

TOTAL TENTS/STRUCTURES	OWNER PRESENT Accepted Storage	Owner Present Removed Tent	owner present Asked FC to Discard	NOT PRESENT Storable	NOT PRESENT Not Storable
0	0	0	2	1	0

STORAGE TOTALS

Number of Bins	Bikes	Large Luggage Items	Large Items
0	0	0	1

EXHIBIT E: STORAGE INFO

Field Coordinators are responsible for ensuring that we log information about each tent/structure that is at the clean-up site. This includes regular, obstruction and hazard clean-ups.

Exh AB - Inspection & Posting Photos




























































































Exh D - Clean Up & Storage Photos























EXHIBIT E: STORAGE INFO

Encampment Response Team

Site Name: Hudson and Utah

Date of Clean Up: 07/13/17

Field Coordinators are responsible for completing this form as part of the Site Journal. You should log the following –

- Tent owners who present and accept storage
- Tent owners who are present and indicate that they want their tent/belongings disposed of
- Abandoned tents or items found in debris that we are storing
- Abandoned tents that we are disposing of

Each tent/structure should occupy one line so we can document if storage was offered, accepted or to explain why we disposed or stored items. After this form is complete, you will use the totals from this form to fill out the Storage Summary and Totals information.

Tent Naming Convention: T#-Initials-MonthDay

Example: T1-JH-0428

Owner Name or Tent/Structure #	Owner Present?	Storage?	Not Storable? Check All That Apply	# of Bins	# of Bikes	# of Luggage	# of Large Items	Short Description
Found Item in debris pile	□ Yes ⊠ No	 □ Accepted □ Declined ☑ N/A 	 Hazardous Material Human Waste Damaged 	0	0	0	1	Found new toilet in a debris pile along Hudson street.
	□ Yes □ No	Accepted Declined N/A	 Hazardous Material Human Waste Damaged 					
	□ Yes □ No	 Accepted Declined N/A 	 Hazardous Material Human Waste Damaged 					
	□ Yes □ No	 Accepted Declined N/A 	 Hazardous Material Human Waste Damaged 					
	□ Yes □ No	 Accepted Declined N/A 	 Hazardous Material Human Waste Damaged 					
	□ Yes □ No	 Accepted Declined N/A 	 Hazardous Material Human Waste Damaged 					



EXHIBIT E: STORAGE INFO

Encampment Response Team

Owner Name or							# of	
Tent/Structure #	Owner		Not Storable?		# of	# of	Large	
Tent/Structure #	Present?	Storage?	Check All That Apply	# of Bins	Bikes	Luggage	Items	Short Description
	□ Yes	□ Accepted	Hazardous Material					
	🗆 No	Declined	Human Waste					
		□ N/A	Damaged					
	□ Yes	□ Accepted	Hazardous Material					
	🗆 No	Declined	Human Waste					
		□ N/A	Damaged					
	□ Yes	□ Accepted	Hazardous Material					
	🗆 No	□ Declined	Human Waste					
		🗆 N/A	Damaged					
	□ Yes	□ Accepted	Hazardous Material					
	□ No	□ Declined	Human Waste					
	-	□ N/A	Damaged					
	□ Yes	□ Accepted	Hazardous Material					
		□ Declined	□ Human Waste					
		□ N/A	□ Damaged					
		,						
	□ Yes	□ Accepted	Hazardous Material					
			□ Human Waste					
			□ Damaged					
	□ Yes	Accepted	Hazardous Material					
		Accepted Declined	Hazardous Materiar Human Waste					
			□ Damaged Beyond Repair					
	□ Yes	Accepted	Hazardous Material					
	□ Yes □ No	Accepted Declined	Hazardous Material					
		□ Decimed □ N/A	Damaged					
	□ Yes	Accontad	Hazardous Material					
	□ Yes □ No	 Accepted Declined 	Hazardous Material					
			Damaged					



EXHIBIT E: STORAGE INFO

Encampment Response Team