

SITE JOURNAL

Encampment Response Team

SITE JOURNAL CONTENTS

- Completed Site Journal
- Exhibit A: Site Inspection Photos
- Exhibit B: Site Posting Photos
- Exhibit C: Outreach Report
- Exhibit D: Clean Up & Storage Photos
- Exhibit E: Storage Detail


A. SITE INSPECTION

Waste Hauling to Other Location

To be filled out by the Field Coordinator prior to any Full Encampment Clean Up and as part of any Obstruction or Hazard Removal. Site Journals and photos should be saved in the appropriate folder in the Encampments directory on the G:Drive.

Site Name:	Dearborn Corrid	or			Date of I	nspection:	4-12-14	
					_	-		
Site Address:	10th & Dearborn - I-5 On/Off Ramp Cloverleaf			_ Date of C	Clean-Up:	4-13-14		
Inspection By:	Jeff Horan				SERIS #	2176-04		
Referred By:	Community, SPE)				Photos to	FAS? ⊠ Yes	□ No
SITE OCCUPA	NCY DATA							
Tents		ructures	Ве	ed Rolls	Vehic	les	TOTAL COL	JNT
1		0		0	0		1	
	<u> </u>		· L	<u>'</u>			l	
SITE CHARA	CTERISICS			HEALTH C	ONDITION	NS		
Park		☐ Yes	⊠ No	Disorganized				□ No
Sidewalk		☐ Yes	⊠ No	Garbage/Bagge	ed			□ No
Within 50ft of a w	ater body or wetland	☐ Yes	⊠ No	Garbage/Loose	!			□ No
Roadway		☐ Yes	⊠ No	Garbage/Bulky	Items			□ No
Within 50ft of a G	uardrail	⊠ Yes	□ No	Garbage/Meta				□ No
Heavy Traffic		⊠ Yes	□ No	Human Waste				□ No
Near Industrial Zo	ne	☐ Yes	⊠ No	Rats/Mice			☐ Yes	⊠ No
Forested Area		⊠ Yes	□ No	Hazardous Mat	erials			□ No
Play Area		☐ Yes	⊠ No	Falling Tree or	Limbs		☐ Yes	⊠ No
Rented Area		☐ Yes	⊠ No	Chemical Wast	e		☐ Yes	⊠ No
Slope		☐ Yes	⊠ No	Fires			⊠ Yes	□ No
Slide Zone		☐ Yes	⊠ No	Criminal Activit	.y		⊠ Yes	□ No
Fire		☐ Yes	⊠ No	Weapons			☐ Yes	⊠ No
Other:		☐ Yes	⊠ No	Open Alcohol				□ No
Other:		☐ Yes	⊠ No	Sharps				□ No
	TOTAL COUN	т. 3			-	OTAL COUN	т. 11	
	TOTAL COON				<u> </u>	OTAL COOK		-
During a site inspec • Cross St	A: SITE INSPE tion, Field Coordinato reet Signs Photos of the Encamp	rs should take ph	otos of the fo	s of Individual Tents	e photos in t	• Obstr	te G:Drive folder: uctions or Hazards les/RVs /License Pla	ates
		NAVIO	ATION T	EAM ASSESSM	1ENT			
☑ Full Encamp	oment Clean Up	Obstruction Re	moval	☐ Hazard Remo	oval	Litte	er Pick Only	
	TE ASSESSMEN (Fall Protection Requi		_	Specifications/	'Notes			
Waste Hauling to	o Dump	⊠ Ye	es 🗆 No					

 \square Yes \boxtimes No



SITE JOURNAL **Encampment Response Team**

B. RESOURCE PLANNING

SITE CREW ASSESSMENT of FIELD CONDITIONS

JOB SITE INSTRUCTIONS			Specifications/Notes
Fall Protection Required	☐ Yes	⊠ No	
Waste Hauling to Dump		□ No	
Waste Hauling to Other Location		□ No	
Vegetation Pruning	☐ Yes	⊠ No	
Biohazard Waste	⊠ Yes	□ No	
EXTERNAL CONTRACTORS	Total	Desc	ription
Number of Labor Crew Involved	4	Caso	cadia conducted a litter pick on Dearborn under I-5 overpass
Number of Hazmat Crew Involved	0		
Number of Truck Drivers Approved	0		
Number of Full Time Days On-site Approved	1		
Number of Partial Days On-site Approved	0		
INTERNAL CLEAN UP TEAMS	Total	Desci	ription
Number of Heavy Teams	0		
Number of Light Teams	1	WSE	OOT Clean Up Team
Number of Full Time Days On-site Approved	0		
Number of Partial Days On-site Approved	1		
STAGING LOCATION			
Date: 04/14/17 Time: 8:30 A	M Loca	ntion: Clo	overleaf/Field

EXHIBIT B: SITE POSTING PHOTOS

- ☑ Regular Encampment Clean-up: 72 hour Notice
- $\hfill \Box$ Obstruction or Hazard Clean-up: Notice of Immediate Removal
- **Cross Street Signs**

- Postings on Individual Tents
- General Photos of the Encampment
- Postings within the Vicinity
- Documentation of the Actual Obstruction or Hazard

Field Coordinators should take photos and collect photos from the Navigation Officers and store them photos in the appropriate G:Drive folder:

EXHIBIT C: OUTREACH REPORT

The Outreach Coordinator will provide a consolidated report for both pre-engagement and day-of activities of the outreach and Navigation team.



SITE JOURNAL

Encampment Response Team

D. DAY OF CLEAN-UP

For **regular encampment clean-ups**, all checklist items must be marked "Yes" at the start time of the event in order proceed with the clean-up. If for any reason the of the following questions are answered "No" – **the Field Coordinator must immediately halt the clean-up activities.** Hazard and Obstruction clean-ups are excluded from this .

CHECKLIST	for	ENCAMPMENT	CLEAN	UP

Notice posting is 72 hours in advance of cleanup	\boxtimes Yes	☐ No
Cleanup is occurring on date specified in notice		□ No
Outreach was provided before the cleanup		□ No
Outreach team is present at cleanup site		□ No
Personnel are ready to identify and collect belongings		□ No
SPD or WSP officers are present to support cleanup		□ No
Crew is present and ready to support cleanup		□ No

EXHIBIT D: CLEAN-UP PHOTOS

Field Coordinators are responsible for ensuring that photos are taken to document the clean-up event and saved to the appropriate G:Drive folder. This includes pictures of site conditions, tents, storage and before/after photos.

• Cross Street Signs

- Photos of Tent ID Numbers
- Photos of Storage Bin Contents

- General Photos of the Encampment
- Individual Tent Contents
- After Photos

STORAGE SUMMARY

TOTAL TENTS/STRUCTURES	OWNER PRESENT Accepted Storage	OWNER PRESENT Declined Storage	NOT PRESENT Storable	NOT PRESENT Not Storable
1	0	1	0	0

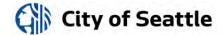
STORAGE TOTALS

Number of Bins	Bikes	Large Luggage Items	Large Items
0	0	0	0



EXHIBIT E: STORAGE INFO

Field Coordinators are responsible for ensuring that we log information about each tent/structure that is at the clean-up site. This includes regular, obstruction and hazard clean-ups.



SITE JOURNAL MEMO

Encampment Response Team

OMITTED DOCUMENTS

EXHIBIT A: SITE INSPECTION

A site inspection was not conducted on this clean-up because it was cleaned on 03/21/17. This site was immediately reoccupied by campers after this clean up, as reported by SPD and Encampment staff.

EXHIBIT C: OUTREACH

There was no Outreach conducted on this site because campers had left the site on the morning of the clean-up.

EXHIBIT E: STORAGE DETAIL


All campers left the site, nothing was stored.

EXHIBIT B - POSTINGS
















































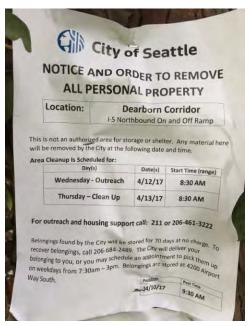






















EXHIBIT D - CLEAN UP

