


Welcome!

- Introductions
- ☐ Check-in
- Access

WiFiAccess

Network: ...tbd...

Password: ...tbd...





Information Sessions

- Session 1A:
 RFI Information Session Video Tutorial (Online)
- Session 1B:
 RFI Information Session Meeting/Work Session
 (Elementary and K-8)
- Session 1C:
 RFI Information Session-Meeting/Work Session (Middle and High School)

Request for Investment

Information Session

Technical Assistance Opportunities

Information Sessions

The Department of Education and Early Learning (DEEL) is holding information sessions related to RFI application.

The first information session is a video tutorial intended as a walk through the overall RFI document, process and procedure, and technical compliance.

Additionally, there are two information sessions designed to support and provide assistance with grade-level specific RFI overall support. Although not required, we encourage principals or the staff member that will be responsible for filling out the application, attend one of these sessions to understand what you will need to do to have a fully completed application that we will evaluate.



Information Session	Date	Time/Location	Materials	Frequently Asked Questions
Session 1A: RFI Information Session- Video Tutorial (Online)	Monday, September 16th	4:00 p.m., Online	Video	
Session 1B: RFI Information Session - Meeting/Work Session (Elementary and K-8)	Monday, September 23rd	4:00-6:00 p.m., The 2100 Building, Z 2100 24th Avenue South Seattle, WA 98144 RSVP HERE Z		
Session 1C: RFI Information Session- Meeting/Work Session (Middle and High School)	Monday, September 30th	4:00-6:00 p.m., The 2100 Building, [2] 2100 24th Avenue South Seattle, WA 98144 RSVP HERE [2]		

General Frequently Asked Question 🗄

Objectives

Participants will:

- 1. Develop a deeper understanding of the School-Based Investment Program Requirements
- 2. Reflect on how their school's current work connects to the School-Based Investment framework
- 3. Explore the scoring criteria and application evaluation structure
- 4. Review and share resources to inform workplan development

Agenda

- Overview of School-Based Investment Program Requirements
- Reflection on schools' Intent to Apply
- ~ Break ~
- Early considerations for developing your application
- Application evaluation
- Resources and closing



Overview of School-Based Investment Program Requirements

School-based Investment Framework





School-based Investment Framework

Key Elements Approaches Indicators Components Outcomes Extended In-School Vary by Component **ELA Proficiency** Full List on pages 4-5 or Learning Appendix B (full list on pages 7-9) **Expanded Learning** and Academic Support **Out of School Time Math Proficiency** 4 ELAS Approaches (ELAS) (all required) **Summer Learning** On-time high school graduation College and career College Knowledge and readiness **College and Career** 8 CCR Approaches Advising Readiness (minimum of 3) Career Connection and (CCR) **Exploration**



Workplan



Q Search ≡ Menu

Department of Education and Early Learning

Dwane Chappelle, Director

A / Home / ... / ... / School Based Award: 2020-2021 School Year

For Providers

For Parents

Big Initiatives



School Based Award: 2020-2021 School Year

Request for Investment

Information Sessions

Technical Assistance Opportunities

School Based Award: 2020-2021 School Year

APPLICATION FORMS	
RFFApplication in Word:	Download 🗓
RFI Application in PDF:	Download 🗓
RFI Submission Template:	Download 🗓
ADDITIONAL INFORMATION	
Elementary and K-8 Workplan	Download 🗓
Middle School Workplan	Download 🗓
High School Workplan:	Download 🗓
Frequently asked questions (FAQ):	Click Here ₫
Information Session Presentation:	Video
SUBMITTING YOUR APPLICATION	
How and where to submit:	Mail electronic copy to education@seattle.gov
Email Subject:	[School name] - School-Based RFI
QUESTIONS?	Please email: education@seattle.gov
	RFI Application in PDF: RFI Submission Template: ADDITIONAL INFORMATION Elementary and K-8 Workplan Middle School Workplan: High School Workplan: Frequently asked questions (FAQ): Information Session Presentation: SUBMITTING YOUR APPLICATION How and where to submit: Email Subject:



RFI: p.21

Workplan

	Your workplan must prop propose multiple strategi			oved results for <u>o</u>	ne or more of the o	outcomes named below. Strategies must address <u>each</u> key elen	nent and <u>each</u> appr	oach. You are end	couraged to	
ccountability						Indicators				
	Proficiency in English la	nguage arts as mea	asured by state ass	sessment(s)		Achieving typical or high growth in core subjects as measured	by state and local a	ssessments		
	Proficiency in mathema					Passing core courses with grades of C or better				
	On-time high school gra		,	•		On-time promotion to the next grade level				
						Attending 90% or more school days over the course of an acad	emic year			
						English language learners making gains on the state English la	nguage proficiency	assessment		
						Reduced instances of suspension and expulsion				
						Engagement in expanded learning program				
						Social-emotional skill development (*)				
Strategy#	Key Element	Approach	Outcome	Indicator(s)	Strategy Title	Strategy Description	Focus Students	Person(s) responsible for Implementation	Method for Monitoring Progress	Rationale for Success
Instructions	Select Key Element from the drop down menu.	Select Approach from the drop down menu.	Select outcome from the drop down menu.	Select indicator from the drop down menu.	Provide a short title for the strategy.	Provide a brief description of the strategy.	Indicate subset of students targeted for the strategy and estimated number of students to be served	Provide the position title(s) and person(s) responsible for implementing and monitoring the effectiveness of the strategy.	identify the method(s) for monitoring students' progress while enrolled in strategy	Provide a brief rationale detailing why you believe this strateg positively impact the associated outcome. Consider: 1) data/information that leads you to believe this strategy wil successful 2) culturally relevancy and responsiveness 3) post experience, i.e. has strategy contributed to student growth that have you learned from previous iterations of this strategy what have you learned from previous iterations of this strategy.
1										
2										
3							-			
5										
6										
7										
8										
9										
							+			



Becoming a Levy School

- Maintaining a Levy Investment Team
- Collaborating with DEEL as well as with other Levy schools and partners
- Coordinating the impact and implementation of multiple Levy investments types as applicable
- Engaging with professional learning communities
- Participating in professional development opportunities



Reflection on Schools' Intent to Apply

Your ITA: Then and Now

5 minutes: review your school's ITA submitted in June

10 minutes: Reflect in conversation or writing

- How does knowing what you know now impact how you understand what you submitted?
- What will be useful for writing your school's RFI?
- What will need to change?
- What would you add?





Share out



- What questions/insights emerged in your reflection?
- What questions emerged in your conversations related to the overview?
- Parking lot/bike rack



Break - 5 minutes





Early Considerations for Developing RFI Application

Section Summary

Section	Parts	Max pages
1. School Narrative	Part A: School Narrative	2
2. Data Analysis and Use	Part A: Historical Performance and Identification of Need Part B: Data Culture and Practice Part C: Focus for this investment opportunity	6
3. Past Experience and Demonstrated Ability	Part A: Implementation Experience Part B: Partners and Partnerships Part C: Student and Family Engagement	5
4. Organizational Capacity and Commitment	Part A: Collective Commitment and Communication Plan Part B: Organizational and Administrative Capacity Part C: Preparing for Implementation	7
5. Cultural Responsiveness	Part A: Culturally Responsive Learning Environments Part B: Professional Learning and Development	5
6. Workplan	Part A: Strategy Description Part B: Proposed Budget	n/a
7. Labor Harmony	Part A: Confirmation of Policy	n/a



Section Summary



Q Search ≡ Menu

Department of Education and Early Learning

Dwane Chappelle, Director

★ / Home / ... / ... / School Based Award: 2020-2021 School Year

For Providers

For Parents

Big Initiatives



School Based Award: 2020-2021 School Year

Request for Investment

Information Sessions

Technical Assistance Opportunities

School Based Award: 2020-2021 School Year

APPLICATION FORMS	
AFI Application in Word.	Download 🗓
RFI Application in PDF:	Download 🖟
RFI Submission Template:	Download 🗓
ADDITIONAL INFORMATION	
Elementary and K-8 Workplan	Download 🖟
Middle School Workplan	Download 🖥
High School Workplan:	Download 🗓
Frequently asked questions (FAQ):	Click Here 🗓
Information Session Presentation:	Video
SUBMITTING YOUR APPLICATION	
How and where to submit:	Mail electronic copy to education@seattle.gov
Email Subject:	[School name] - School-Based RFI
QUESTIONS?	Please email: education@seattle.gov



Developing Your Application

A few things to think through:

- Team membership and stakeholder involvement
- Resources and drafts
- Writing, editing, and review
- Communication
- Tracking progress toward submission
- Help and support




Section 1: School Narrative



- Will you rewrite or revise? What will need to change?
- Section 1 is not scored but is an opportunity to convey why supplemental FEPP Levy funding is needed at your school and well suited to the achievement of Levy goals.
- Be sure to copy/paste from ITA or write new content into the submission template provided.

Section 2: Data Analysis and Use



- What data elements will you include in your 3year analysis?
- What artifacts (graphs/tables, etc.) might be helpful for Review Panelists to supplement your narrative?
- How will your team approach conducting the analysis and who might you connect with for help?

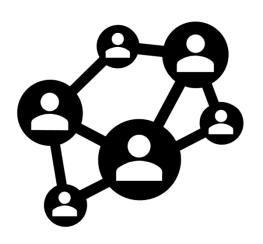
Section 3: Past Experience and Demonstrated Ability



- What example best highlights your work in closing opportunity gaps?
- Think about and evaluate your existing partnerships
- Reflect on how you gather and include input from students and families in the service of closing opportunity gaps
- Which examples of student and family engagement will you highlight?



Section 4: Organizational Capacity and Commitment



- Who are you including and/or how are you gathering input from various stakeholder groups?
- How are you securing buy-in?
- How will your levy work be embedded in existing school structures and initiatives?

Section 5: Cultural Responsiveness



- Cultural responsiveness is part of the scoring criteria for multiple sections
- Reflect on what your school has done to cultivate culturally responsive learning environments and identify examples that you might use to demonstrate this
- Conduct an honest analysis of how your school's professional learning is responsive to identified areas of growth



Section 6: Workplan



- Make sure you can access the template
- Familiarize yourself with how this asks you to describe proposed strategies
- Plan to attend the follow-up TA session on October 21st 4-6pm at Miller Community Center

Section 7: Labor Harmony



 What mechanisms are there in place for your school to address labor grievances (through collective bargaining or otherwise)?





Scoring Criteria: Appendix D

Review individually or in teams using the below protocol

Notice

Think

Wonder

- Non-judgmental
- Observational
- Evaluation
- Interpretation
- Identifying gaps in understanding
- Hypothesizing



RFI Application Evaluation

RFI Application Evaluation

- Part I: Technical Compliance Review
- Part II: Scoring of the written application
- Part III: Evaluation

Informed by:

- Written application score (Appendix D)
- School presentation
- Data summary



Handout #3

School Presentation

Method to communicate proposal in addition to the written application.

Allows applicants the opportunity to speak to their context, need, goals, and strategies for FEPP Levy funds

Opportunity for Review Panel Q&A

School Presentation Format

When?

• Presentations will take place in **January 2020**

Who?

What?



School Presentation Format

When?

Who?

• Schools may send up to 3 participants from their Levy team

What?



School Presentation Format

When?

Who?

What?

- Ten-minute verbal presentation including:
 - overview of Levy proposal
 - explanation of links between proposal and existing opportunity gap and CCR initiatives
 - explanation of how partnerships enhance school's programming
- Five minute Q&A from Review Panel



Data Summary

- The FEPP Levy is guided by a set of priorities and principles that, among other things, includes a focus on historically underserved students and communities.
- DEEL intends to use data to inform School Based funding awards to ensure investments reach the students and communities of focus and maximize the impact of FEPP Levy investments.
- Allocation decisions may be informed by criteria including, but not limited to, service to focus population(s) and priority populations, geographic considerations, and the array of services to be provided.

Resources and Closing

Resources

Reference DEEL's website for a list of resources you might consider as you start developing your application. Additional resources will be added as technical assistance sessions occur.

...time permitting...

- Review suggested resources
- At your table, brainstorm additional resources you might consult
- Share out 1-2 resources from your brainstorm with whole group



Upcoming Technical Assistance (TA)

Attendance at information and **TA sessions is not required** (nor are 'points' awarded for participation). However, it is highly recommended a school principal, designee, and/or key Levy team member(s) assigned to the development of a proposal should attend one information session at minimum, so applicants understand the RFI sections, technical compliance, and overview of application tools provided. For the most current information please visit the DEEL website (https://www.seattle.gov/education).

Session 2B: Data & Outcomes	Monday	4:00-6:00 p.m.
Section 2, Appendix A & B	October 7, 2019	Miller Community Center
		330 19th Ave E, Seattle, WA 98112
School-Community Partnership Summit	Thursday	8:00 a.m3:00 p.m.
	October 17, 2019	Magnuson Park Hangar 30
		6310 NE 74th St, Seattle, WA 98115
Session 3: Academic & College/Career	Monday	4:00-6:00 p.m.
Readiness & Budget Development	October 21, 2019	Miller Community Center
Section 6, Appendix C & E		330 19th Ave E, Seattle, WA 98112
Session 4: Partnerships, Collaboration &	Monday	4:00-6:00 p.m.
Engagement & Cultural Responsiveness	November 4, 2019	Miller Community Center
Section 3, Section 4, Section 5		330 19th Ave E, Seattle, WA 98112
Session 5: General Technical Assistance	Monday	4:00-6:00 p.m.
Jession J. General reclinical Assistance	November 18, 2019	Miller Community Center
	140Veilibei 16, 2019	330 19th Ave E, Seattle, WA 98112



School Community Partnership Summit

SAVE THE DATE!

Park Hangar

Time: 8:00am-3:00pm







Questions?

- Please submit questions to <u>education@seattle.gov</u> with the subject line "Question_School-Based RFI"
- Submitted questions will form the basis of our FAQ and the agendas of subsequent Technical Assistance sessions
- Please mark your calendars and plan to attend the upcoming Technical Assistance Sessions for in-depth support and dedicated 'work time'
- For updates and resources, please go to <u>www.seattle.gov/education</u>

Thank you!



