Affordability

Discussion with Customer Review Panel September 26, 2013



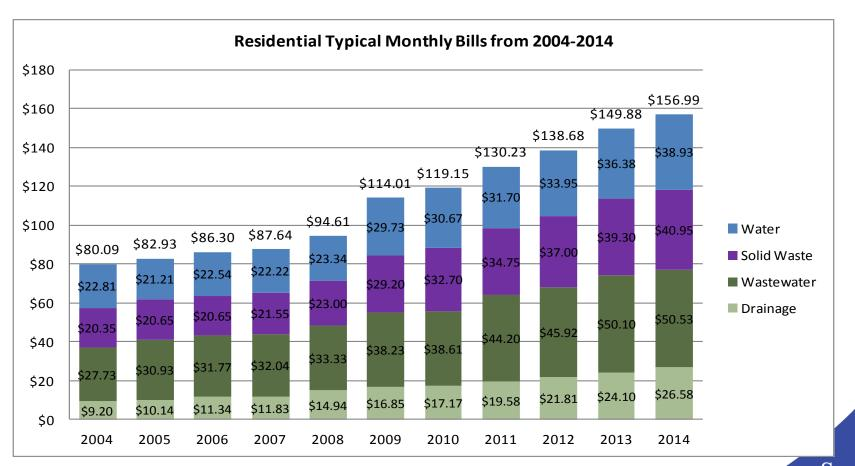
Affordability

- Some utility bill comparisons: over time, among utilities, and as a % of household expenditures
- Some thoughts on affordability definitions
- 5 ways to improve affordability
- Looking beyond 2020: Panel request for information on when costs level out?
- General question to Panel



SPU Monthly Charges Over Time for a Typical Residential Customer

Average annual increase of 7% over this period (4.2% after adjusting for inflation)





Bill Comparisons: Regional Utilities and Other Large Utilities

2012 Typical Residential Customer Utility Bills

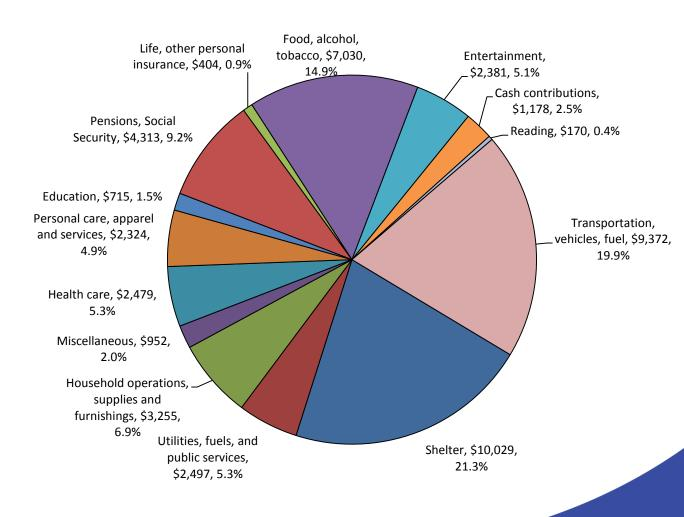
Utility Type	Seattle	Kirkland	Bellevue	Tacoma	Portland	San	Atlanta
						Francisco	
Drainage	\$21.81	\$18.13	\$18.26	\$17.82	\$23.90	\$0.00	\$4.00
Wastewater	\$45.92	\$68.79	\$53.06	\$42.94	\$42.00	\$46.87	\$108.08
Solid Waste	\$37.00	\$22.02	\$19.24	\$36.55	\$32.40	\$34.08	\$32.93
Water	\$33.95	\$42.55	\$36.01	\$28.27	\$27.85	\$33.10	\$42.64
Total	\$138.68	\$151.49	\$126.57	\$125.58	\$126.15	\$114.05	\$187.65



Consumer Expenditures in Seattle - 2001

Utilities are 5.3% of expenditures in 2001

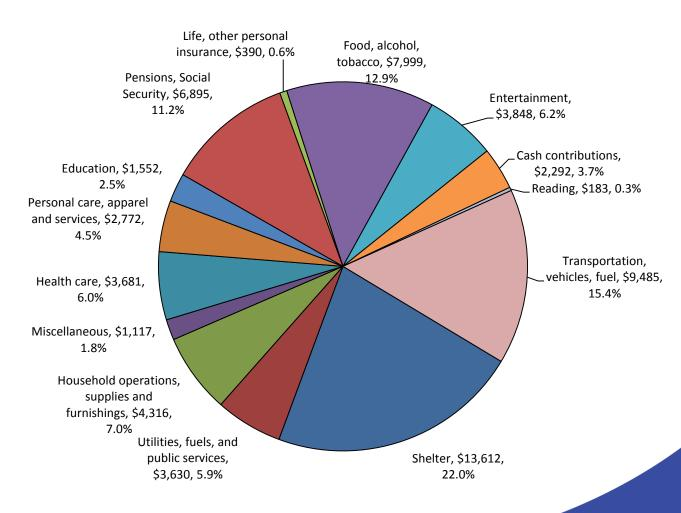
Seattle MSA Consumer Unit Expenditures - 2001



Consumer Expenditures in Seattle - 2011

Utilities are 5.9% of expenditures in 2011

Seattle MSA Consumer Unit Expenditures - 2011



Affordability: Some Thoughts on Definitions

- General definition addresses concept that everyone should be able to meet basic needs
- There are varying definitions; no "magic metric"
- Council discussed affordability last year during SPU rate reviews
 - Looked at rate caps (no increases above inflation; no increases above inflation plus 2%)
 - Chose instead to look holistically at costs and services, via a Strategic Business Plan



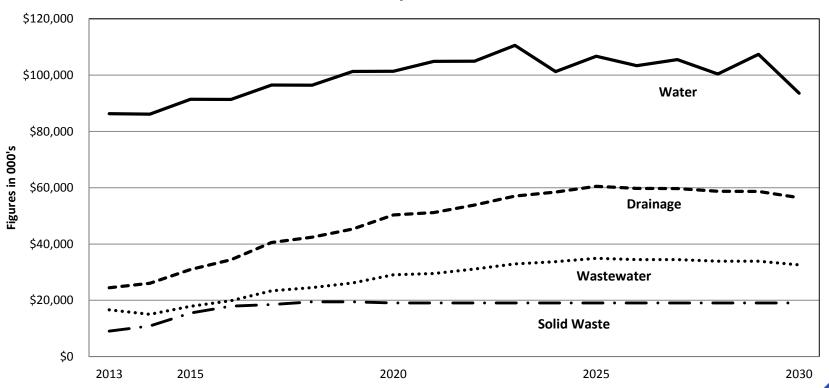
Affordability: 5 Ways to Improve Affordability

- Keep Costs Down provide services as efficiently and effectively as possible; reduce or eliminate low priority activities
- Set Predictable Charges customers can more easily budget for charges that are predictable
- Offer Conservation Programs offer programs to customers that allow them to use less of the service or product
- Subsidize "subsistence" usage levels structure rates to promote affordability at low consumption levels
- Support to lower income customers offer rate assistance to customers least able to pay



Affordability: Looking Beyond 2020 Capital Costs Level Out by 2025

Debt Service Payments 2013-2030





Affordability: Question to Panel

Initial observations/reactions to baseline rate increase levels as it relates to affordability?

